

#### **GM Business Choice**



#### MAKE YOUR CARGO VAN WORK READY WITH THE GM BUSINESS CHOICE PROGRAM.

Get The Ultimate In Flexibility When You Take Upfit Cash And Apply It Towards Any Adrian Steel Upfit, Including Commerical Curb Appeal!

#### WHAT IS GM BUSINESS CHOICE?

GM Business Choice is an incentive program designed specifically for business owners who use vehicles in the day-to-day operation of their business and not solely for transportation purposes. This incentive is available when you purchase or lease an eligible Chevrolet or GMC cargo van.

#### **SAVE TIME!**

Don't go searching around town for product you need for your GM Cargo Van. Adrian Steel has a comprehensive line of cargo management solutions to get your van upfitted for your trade! You can leave the dealership with a cargo van that is ready to go to work!

#### **COMMERCIAL EXPERTS!**

Your GM Dealership and Adrian Steel Distributor can guide you through the upfit process. Utilize their product expertise to get a complete, turn-key work vehicle.

#### **PRODUCT FLEXIBILITY!**

Create a work ready van, designed by you, for your specific cargo carrying needs! Organize the interior of your van to suit your trade with Adrian Steel's modular product line. Start with the essentials: a partition, shelving and a roof rack. Then get trade specific by adding drawer units, door kits, hook bars, floor drawers and more!

#### **PROGRAM TIMEFRAME & DETAILS\***

The 2019 GM Business Choice Program runs through January 2, 2020. You must purchase or lease your vehicle and take delivery during the program time frame and provide proof of your business. Program is not available in all areas and may not be compatible with other offers or incentive programs. Consult your dealer for complete program details. For more information, please contact your local Adrian Steel Distributor.

 ${}^*\!\text{US}$  program only. See website for GM Canada program details. Program subject to change without notice.

GM is a registered trademark of the General Motors Corporation.

## Plan Your Van



#### **ZONE 1 PARTITION**

- Choose partition style: solid or perforated. Do you want a hinged door? See pgs 6-7.
- Choose the standard or 3" setback wing kit and add accessories.

#### **ZONES 2, 3, 4 CURBSIDE & STREETSIDE**

- Use layout diagrams to determine the amount of space available.
- Choose from a variety of shelving units and modules that will best organize the tools and equipment you need to carry.
- Or, choose a Work Ready Upfit, complete with a trade specific, pre-designed interior and custom graphics package.

#### **ZONE 5 ROOF**

- What do you need to carry?
- Choose from LoadsRite, Grip-Lock, and Utility racks.
- Add rack accessories including step ladder kits, ratchet straps, conduit carriers and more.

#### **ZONE 6 VEHICLE GRAPHICS**

- Stand out in the crowd!
- Vehicle graphics are the most cost effective form of advertising!

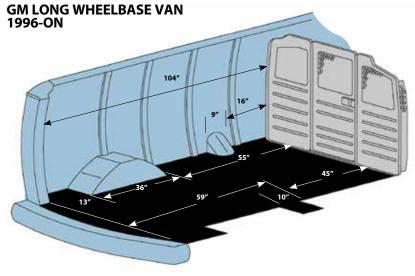
#### **ADDITIONAL STORAGE**

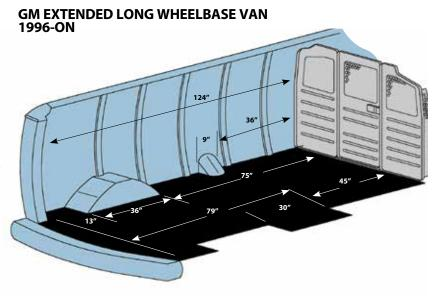
- Determine the space needed for specialty equipment.
- Add accessories to shelving and partition
- Hooks, drawers, files, screens, and more.

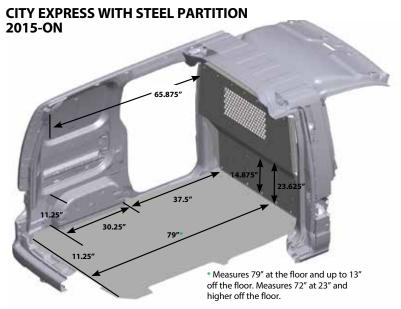
Need some help?
Contact your local distributor!
They can provide a wealth of information about utilizing the cargo space in your work van.
Find your local distributor online at adriansteel.com.

All illustrations, photos and specifications in this publication are based on the latest product information available at the time of content approval.

The right is reserved to make changes at any time, without notice, in materials, specifications and models, and also to discontinue models.







Note: Dimensions for reference only. Measure your van or contact your distributor for your exact needs.

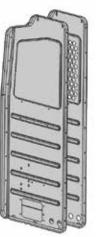
#### ADRIAN STEEL PARTITIONS KEEP CARGO WHERE IT BELONGS, IN THE CARGO AREA!

Partitions are sold as panel kits and wing kits. Please see application chart below to confirm the appropriate panel kit and wing kit for your vehicle. Partition panel kits and wing kits include assembly and installation fasteners for base van trim level. Higher trim levels may require modifying trim or partition. Wing kits are available in a standard position or an extended postition for more leg room.



MODEL	DESCRIPTION	PARTITION MOUNTING KIT W/ VISIBILITY
FIXED CENTER	PANEL	
S1M1C1FSV	Solid panels	WKC1FSVGM WKC1FSVGM3
S1M2C1FSV	Center panel perforated	WKC1FSVGM WKC1FSVGM3
S1M2C2FSV	Center and Curb panels perforated	WKC1FSVGM WKC1FSVGM3
S2M2C2FSV	All panels perforated	WKC2FSVGM WKC2FSVGM3
HINGED CENTE	ER PANEL "DOOR"	
S1M1HC1FSV	Solid panels	WKC1FSVGM WKC1FSVGM3
S1M2HC1FSV	Center panel perforated	WKC1FSVGM WKC1FSVGM3
S1M2HC2FSV	Center and Curb panels perforated	WKC1FSVGM WKC1FSVGM3
S2M2HC2FSV	All panels perforated	WKC1FSVGM WKC1FSVGM3


See more partition images and accessories on-line at <u>adriansteel.com</u>.



**S1 Solid S2 Perforated Top**Panels mount behind driver seat.



M1 Solid M2 Perforated Top Fixed center panels can be hinged as key-locking doors



C1 Solid C2 Perforated top Panels mount behind passenger seat.



Wing Kits Available as standard setback or with extra 3" setback.

## S-M-C SERIES PARTITIONS FOR EXPRESS & SAVANA VANS

- Choose from solid or perforated panels.
- Partition mounts behind the B-pillar allowing for maximum cab comfort.
- Center M panels can be fixed or hinged with a key-locking door. All hinged door partitions come standard with two 6" hinges, bulb seal and a slam latch. These features reduce vibration noise.
- Partitions feature pre-drilled holes for adding accessories easily, and larger pass-through holes for routing wiring.
- Stamped steel panels reduce product weight without sacrificing strength.

Note: Extended wing kits reduce the amount of cargo space. Please confirm the interior layout of the van package to confirm that the extended wing kit has adequate room needed for installation. 3" extended wings not compatible with GM Pro/Access vans.

## FOR A MORE COMFORTABLE MOBILE OFFICE

#### **NEW COMPOSITE PARTITION FOR GM FULL SIZE VAN**

Your mobile office is now more comfortable with an Adrian Steel composite partition. Sound deadening reduces driver distractions. Climate control reduces vehicle idle time for warm up and cool down. Generous leg room for less stress behind the wheel. The integrated steel frame provides the same level of performance that you are accustomed to from Adrian Steel.



- Available with or without a clear poly rear-view window.
- · Add hooks along the integrated AD rail.
- Features a mounting location by the door for a fire extinguisher (not included.)

**PARGM** - Composite Partition w/ Visibility **PARGM-NW** - Composite Partition



#### STEEL AND WIRE PARTITION OPTIONS FOR THE CITY EXPRESS





## P2NV2S STEEL PARTITION W/VISIBILITY

- Features all steel panels to safeguard the cab area against moving or shifting cargo.
- Recessed design allows for maximum adjustability of front seats.
- Perforated window provides full visibility of your cargo area and rear windows.
- Steel header and full perimeter wings provide optimal security.
- Recessed bottom panel provides room for a 6 foot step ladder or other accessories.

Note: Wing kits are not needed.





## P2NV2FW **WIRE PARTITION**

- · Provides maximum visibility while safeguarding your van cab area against moving, shifting cargo.
- Recessed design allows for maximum adjustability of your driver and passenger seats.
- · Lightweight and economical, without sacrificing safety and security.

### Partition Accessories













## Express/Savana

TA1 4-Hook Bar 2" x 12" bar mounts to partition or shelving. Four welded hooks with 2" hanger opening.

PDK1 Steel Partition Door Kit converts M-Series fixed center panel into hinged door with keyed slam latch. Includes two 6" hinges, bulb seal and a slam latch that reduce vibration noise.

**PA9 First Aid Tray** secures first aid box to partition or other vertical surface. Measures: 11"W, 4-1/2"H, 3-1/8"D

**PA7 Reflector Kit w/ Bracket** Includes reflector kit with metal pocket holder, I.C.C. approved.

PA8 Fire Extinguisher is a rechargeable, 2-1/2 lb. dry chemical extinguisher. Stops Class A, B and C fires. Complete with charge gauge and mounting bracket.

PA10 File Holder Organizes paperwork. Measures: 12"W, 7"H, 5"D.

TH30 or TH50 Tank Holder holds 30lb. or 50lb. tank to partition or other vertical surface.

Partition Climate Control Kit (not shown) install over the perforations of the partition to help with climate control in the cab.

PA5-1: S panel, PA5-2: M panel, PA5-6GMS: C panel.

PA5-3GMS: fits X-Series partition




#### THE NEXT GENERATION OF CARGO MANAGEMENT SOLUTIONS

Tools, equipment and cargo come in all shapes and sizes and until now, there hasn't been a shelving unit that is truly adjustable. The ADseries is the first of it's kind where, with only a screwdriver, you can simply remove the front shelf bolts and move the shelf where you need it. Shelves can be adjusted in one inch increments and provide the most flexible shelving solution available.









#### **TRULY ADJUSTABLE SHELVES**

All you need is a phillips head screwdriver! The unique shelf design features rear shelf studs that lock the shelves in place and speed nut clips that allow you to attach bolt on easily! Simply remove two bolts from the speed nut clips at the front lip of the shelf, tilt the shelf upwards to disengage the rear studs, move the shelf to your desired location, insert the rear shelf studs, reattach the bolts and you're done!



#### ADAPTABLE INTERIOR

Everyone likes to set their work van up their own way. The ADseries allows you position the shelving where you need it. Exclusive to the ADseries, the unique rail system enables you to reposition the shelving along the rail, increasing the available space for trade specific equipment. All of this is done without removing bolts, plugging holes and redrilling the van! The 6" knock out of the stamped steel end panels provides a 48" floor space to accommodate 4'x 8' sheet goods (up to 22 sheets of 1/4" drywall or a combination of thicknesses).





#### ADD ACCESSORIES

Businesses change over time and your van interior should be able to change with your needs. Plug and Play shelves have prepunched holes that allow adding storage solutions easily! ADseries dividers simply snap in place, drawer units and door kits simply bolt into place. Many Adrian Steel accessories can be added to the ADseries shelving with the rail adapter kits and end panel brackets.

MODEL	SIZE	DESCRIPTION
AD28NV2	28"W x 46"H x 14"D	fits City Express
AD32FP	32"W x 46"H x 14"D	fits Express/Savana/City Express
AD44FP	44"W x 46"H x 14"D	fits Express/Savana
AD50FP	50"W x 46"H x 14"D	fits Express/Savana
RKFSVLWB	Mounting Rail Kit	fits Express/Savana
RKFSVXLWB	Mounting Rail Kit	fits Express/Savana
RK67NV2-CS	Passenger Side Mounting Rail Kit	fits City Express
RK67NV2-SS	Driver Side Mount- ing Rail Kit	fits City Express
RKNV2-CS	Passenger Side Mounting Plate Kit	fits City Express
RKNV2-SS	Rail Kit-streetside	fits City Express

Note: Rails are not included with the shelf units

Rail kits must be ordered separately. Note: Shelves have the following weight ratings:

Shelves positioned with the shelf lip facing up have a rating of

100 lbs. per shelf evenly distributed.

Shelves positioned with the shelf lip facing down have a rating of

200 lbs. per shelf evenly distributed.

MODEL	SIZE/DESCRIPTION
DV14C1	Shelf Divider
DV14C8	14" Shelf Dividers
DK3008	Door Kit
DK3010	Door Kit
DK4208	Door Kit w/ Open Back
DK4210	Door Kit w/ Open Back
DK4808	Door Kit
DK4810	Door Kit
DK532	Door Kit w/ Back Panel
BRK14EPS	End Panel Mounting Bracket
RKA1	Rail Kit Adapter/See list at right
RKA3	Rail Kit Adapter3/See list at right
RKA4	Rail Kit Adapter4/See list at right
RKABRK1	Single Adapter Bracket for Rail Kit
RKABRK2	Double Adapter Brackets for End Panel
RKAWTR	Welded Tank Rack Rail Adapter
RKA919	Drawer Riser Kit
35325-G	32" Long Shelf
35327-G	44" Long Shelf
35328-G	50" Long Shelf

RKA1 - Rail Adapter Kit1 Use with: CB2, CB3, CB4 (uses 2)

RKA3 - Rail Adapter Kit3 Use with: #1, #12, #2, #8, DC Units, 17A, CRH2, TA19, TA5


RKA4 - Rail Adapter Kit4 Use with: CL1446D/R, #40. KDRH2, KD Shelving Units, #33, #3, #33W, JD Shelving

BRK14EPS - End Panel Mounting Bracket. Use with: 17A, CB5, 43, TA19, TA20, WRH5, UH10/25/50, PA9, PA8, ACT3/4, PA11, AGSCH2, PA7, TH30, TH50,

RKARRK1 - Used with TA19. TA20, TA5

#### CONFIGURE SHELF SPACING TO YOUR SPECIFIC CARGO MANAGEMENT NEEDS.

Adrian Steel Adjustable Shelving is available in narrow, 10" units up through extra long, 60" units and are designed to best utilize the space within your van. Set shelf space to fit your particular needs. Shelf lips keep items from rolling off shelf while in transit. Locking Door Kits convert a shelf into an enclosed, locking cabinet.



#### JD SERIES JUMBO DEEP SHELVING

- Available in 18" and 24" depths.
- Shelf gussets and floor rail provide extra strength.
- 18" deep units contain one 14" and two 18" deep shelves.
- 24" deep units have squared end panels and two shelves.

See chart.

MODEL	OVERALL SIZE	OPEN SHELF SPACE
JD42FP	42"W x 46"H x 18"D	14.58 sq ft
JD52FP	52"W x 46"H x 18"D	18.56 sq ft
JD48FP	48"W x 48"H x 24"D	20.21 sq ft
JD60FP	60"W x 48"H x 24"D	20 sq ft

#### **HD SERIES HEAVY DUTY SHELVING**

- Features shelf gussets and full floor-rail that provide extra strength, and contoured end panels that maximize aisle space.
- Contains 12" deep top tray with 2" lip and two 14" deep shelves with 4" lip.

MODEL	OVERALL SIZE	DOOR POSITION	DOOR KIT MODEL	OPEN SHELF SPACE
HD-32FP	32"W x 46"H x 14"D	Shelf	DK532*	8.89 sq ft
HD-32FP	32 W X 40 H X 14 D	Floor	DK532A	0.09 SQ 11
HD-42FP	42"W x 46"H x 14"D	Shelf	DK542*	11 67 cg ft
ПО-42ГР	42 W X 40 H X 14 D	Floor	DK544	11.67 sq ft
HD-52FP	52"W x 46"H x 14"D	Shelf	DK552*	14 44 ca ft
пр-32гР	32 W X 40 H X 14 D	Floor	DK552A	14.44 sq ft

<sup>\*</sup> Back panel included with door kit



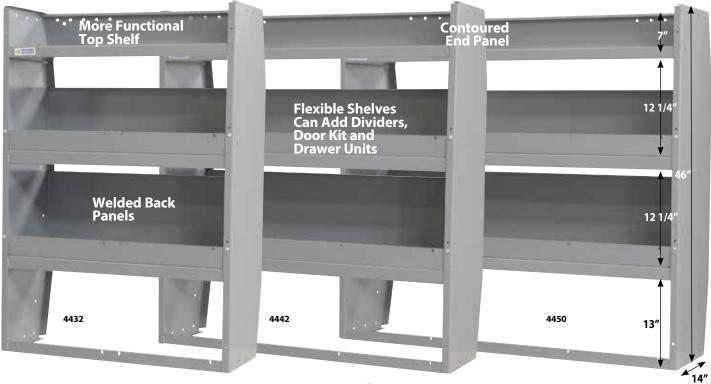
#### **KD SHELVING**

4″ lip

- KD shelf racks feature shelves that are fully adjustable on 1" centers.
- #3 and #33 feature solid end and back panels and four adjustable shelves.
- The #33W and 33WB have welded, contoured end panels and contain two welded shelves and three adjustable shelves.
- The 33WB includes four removable plastic bins with dividers.

MODEL	OVERALL SIZE	SHELF LIP	OPEN SHELF SPACE
3	18"W x 46"H x 12"D	2"	6 sq ft
33	12"W x 46"H x 12"D	1"	4 sq ft
33W	10"W x 46"H x 14"D	1"	4.71 sq ft
33WB	10"W x 46"H x 14"D	1"	N/A

## NOW AVAILABLE IN 32", 42"& 50" LENGTHS



MODEL	DESCRIPTION
4432	Welded 3-Shelf Unit
4442	Welded 3-Shelf Unit
4450	Welded 3-Shelf Unit



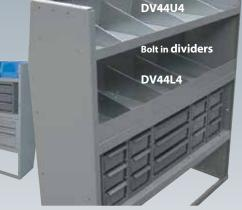
Contoured top and bottom steel end panels maximize aisle space.

#### **ACCESSORIES FOR WELDED SHELVING**

Upgrade the 44 Series with Dividers, DC Drawer Units, Lock & Latch drawer units, Door Kits and our popular #28 Parts Bin!

Plug & Play units - add accessories in minutes!





## **DRAWER COMPONENT SHELVES**

- Create customized shelving modules with drawer component shelves.
- Built to bolt onto the DC6 and DC12, these shelves can provide additional storage space.
- The shelves are available in 18", 24" and 36" wide configurations.
- Feature a 1" shelf lip.

MODEL	DESCRIPTION	SHELF SIZE
SF11218DC	Shelf for DC Drawer	12"D x 18"W
3F11216DC	Units 12"d x 18"w	12 D X 10 W
SF11224DC	Shelf for DC Drawer	12"D x 24"W
3F11224DC	Units 12"d x 24"w	12 D X 24 W
SF11236DC	Shelf for DC Drawer	12"D x 36"W
3F11230DC	Units 12"d x 24"w	12 D X 30 W

## **ACCESSORIES**

MODEL	DESCRIPTION	
DV44U1	Top shelf divider (single)	
DV44U4	Top shelf divider kit (4 pack)	
DV44U	Top shelf divider kit (8 pack)	
DV44L1	Lower shelf divider (single)	
DV44L4	Lower shelf divider (4 pack)	
DK532	Door Kit w/ Back Panel	
DK544	Door Kit	
DK550	Door Kit	
28	Parts Bin	



## Chevrolet Express / GMC Savana

## STORAGE MODULES ARE USEFUL COMBINATIONS OF SHELVING AND STORAGE.

When you need a variety of parts and tools to do the job, it is essential that you have them organized and easily accessible. Offering a variety of storage and workbench combinations, Adrian Steel Modules are the key to efficiency when working out of your van.

## MD507 SHELF AND DRAWER MODULE

#### **MD507 INCLUDES:**

9	4-Drawer Unit w/ Lock
18	Welded 3-Shelf Unit w/
	Dividers
19	2-Drawer Unit w/ Lock
40	Wheelwell Bin w/ Lock
43	3-Shelf Literature Rack

42"W x 46.5"H x 14"D



## MD506 SHELF AND DRAWER MODULE

#### **MD506 INCLUDES:**

9		4-Drawer Unit w/ Lock
_	2	Adjustable Single Shelf
'	2	Cabinet w/Lock (2)
1	9	2-Drawer Unit w/ Lock
4	0	Wheelwell Bin w/ Lock
4	3	3-Shelf Literature Rack

42"W x 46.5"H x 14"D



## MD534 CABINET AND DRAWER MODULE

#### **MD534 INCLUDES:**

9	4-Drawer Unit w/ Lock
12	Adjustable Single Shelf Cabinet w/Lock (2)
19	2-Drawer Unit w/ Lock
33WB	Welded 4-Shelf Unit w/ Bins
40	Wheelwell Bin w/ Lock
43	3-Shelf Literature Rack

52"W x 46.5"H x 14"D





# MD508 WORKBENCH MODULE MD508 INCLUDES:

9	4-Drawer Unit w/ Lock
19	2-Drawer Unit w/ Lock
40	Wheelwell Bin w/ Lock
54	Workbench Top

42"W x 26"H x 14/18"D



## MD509 WORKBENCH MODULE

#### **MD509 INCLUDES:**

8	3-Drawer Unit (2)
40	Wheelwell Bin w/ Lock
54	Workbench Top
CB2	2-Book File

42"W x 31"H x 14/18"D



## WORKBENCH MODULE FOR LOW, MEDIUM & HIGH ROOF

The MD608 Workbench Module features 84" of work top surface perfect for any mobile workshop. Shown with optional 17A 6-Shelf Catalog File and floor Rail Kit. See package 5274TL.

#### **MD608 INCLUDES:**

111111111	
KMB36	Key Machine Base
54	Workbench Top (2)
9	4-Drawer Unit w/ Lock (2)
19	2-Drawer Unit w/ Lock (2)
40	Wheelwell Bin w/ Lock
14	Step Stool

Storage Modules are designed to fit over wheelwells of GM full size vans.

Visit AdrianSteel.com to see more Storage Modules.

#### SPECIFIC JOBS DEMAND SPECIFIC STORAGE SOLUTIONS.

Cabinet and Drawer Modules provide secure storage for large and small tools and parts. The modular design allows you to get what you need now and the ability to add more when you need it. Whatever the job demands, Adrian has the storage solutions to transport your gear safely and securely.









#### **TANK CABINETS**

- Provide vented storage for Propane, Mapp gas or CO2 tanks.
- Cabinets feature a full door gasket with two snap latches for positive door closure.
- Interior cabinet cradle and retaining straps (foam yokes for TA19) secure tanks and prevent movement.
- Floor vent and tubing are included for exhausting fumes.
- Propane cabinets store 20, 30 or 40 lb. tanks.
- Mapp Gas Cabinets store 6 1/2" diameter tanks.
- CO2 Tank Cabinets store 20 lb. cylinders.

М	ODEL	DESCRIPTION	CABINET SIZE
TA	<b>\18</b>	Compressed Gas Tank Cabinet	14-3/4"W x 36"H x 13"D
TA	<b>\19</b>	Compressed Gas Tank Cabinet	13"W x 32"H x 12-1/2"D
TA	<b>\20</b>	Mapp Gas Cabinet	14"W x 26"H x 8"D

#### **SHELF CABINETS**

- Available in 12" and 18" front to rear lengths
- Can be used free standing or stacked with our lockable drawer units.
- Feature locking recessed tee-handles for secure storage and receive a durable gray powder coat finish.
- Cabinets feature an open side and can be combined for side-by-side use holding items up to 35" long.
- Optional end panel can be added to close off side when required.
- · Include an adjustable shelf that can be removed
- Cabinets provide a solid surface to stack modular drawers, cabinets and bins.

MODEL	DESCRIPTION	CABINET SIZE
1	Adjustable Single Shelf Cabinet w/Lock	18"W x 22"H x 18"L
12	Adjustable Single Shelf Cabinet w/Lock	18"W x 22"H x 12"L
1A	Cabinet Shelf	No. 1
12A	Cabinet End Panel	No.12

#### **40 WHEEL WELL COVER CABINET**

- Wheel well cover cabinets are designed with an open back and bottom.
- Serves as an enclosure for rear wheel wells.
- Provides a solid surface to stack modular drawers, cabinets and bins.
- Cabinets come with locking recessed tee-handles for secure storage.
- Finished with a durable gray powder coat finish.
- Cabinet size 42"W x 12.5"H x 14"L

#### **CABINET LOCKERS**

- Full-door Lockers feature a 46" high storage space with 3 removable shelves.
- Short-door Lockers feature a 33" high storage area and with 2 removable shelves.
- Locker doors are reversible for flexibility and feature locked recessed T-handles
  for cognitive.
- Cabinet Lockers taper from 14" to 12" from front to back in depth at top and bottom to maximize aisle space.

MODEL	DESCRIPTION	CABINET SIZE
CL1446R	Adjustable 3-Shelf Cabinet w/ Lock	18"W x 46"H x 14"D
CL1446D	Adjustable 3-Shelf Cabinet w/ Lock	18"W x 46"H x 14"D



2.5" deep drawers come with ABS divided and removable trays perfect for small parts.

# HEAVY DUTY GLIDES!



**Latched &** 

Locked



**Latched &** 

Unlocked



**Drawers** 

Unlatched



**Drawers** 

Open

#### **DRAWER UNITS -LOCK 'N LATCH SYSTEM**

- Our exclusive Lock'n Latch system provides a choice of drawers open, drawers retained or drawers locked position.
- Drawers are made of an engineered composite material for durability with heavy-duty drawer glides for support and smoother drawer operation.
- The new drawer glides significantly increase the ease of use when opening and closing the drawer units. They all but eliminate the rattle noise of the drawers when the driving the vehicle.
- Drawers and glides can be repositioned within cabinet for increased flexibility.
- Divide 5" deep drawers into compartments using optional metal "egg crate" dividers.

MODEL	DESCRIPTION	DRAWER SIZE (QTY.)	
19	2-Drawer Unit w/ Lock	16"W x 5"D x 11-1/2"L (2)	
919	3-Drawer Unit w/	16"W x 2-1/2"D x 11-1/2"L (2)	
919	Lock	16"W x 5"D x 11-1/2"L (1)	
9	4-Drawer Unit w/	16"W x 2-1/2"D x 11-1/2"L (4)	
9	Lock	16 W X 2-1/2 D X 11-1/2 L (4)	
27	Drawer Divider	19 or 919 Drawer (1)	
21	Assembly	19 01 919 Diawei (1)	

Steel outer cabinet measures 18"W x 12"H x 12"L.



#### DRAWER COMPONENTS

- Organize small parts with our flexible and rugged composite Drawer Components.
- Drawer retention stops prevent drawers from opening while the vehicle is in transit.
- Made of a hi-impact polymer for a quiet operation.
- Each drawer comes with 2 dividers and 7 divider slots.
- Interlocking feature allows up to 2 units stacked vertically or multiple units horizontally.
- Choose from Adrian Steel's pre-configured drawer systems or create your own drawer system from the base models.

MODEL	DESCRIPTION	OVERALL SIZE
DC6	3-Drawer Unit	6"W x 12"H x 12"D
DC12	3-Drawer Unit	12"W x 12"H x 12"D
DS06212V	6-Drawer Unit	12"W x 24"H x 12"D
DS36012H	9-Drawer Unit	18"W x 12"H x 12"D
DS46012	12-Drawer Unit	12"W x 24"H x 12"D

5lb. weight capacity per drawer.



#2 Cabinet Size 18"W x 24"H x 18"L

#8 Cabinet Size 18"W x 18"H x 12"L

#### **DRAWER UNITS - LOCKING HINGE AND HASP**

- Drawers are welded and have reinforced drawer slides for strength.
- Can be locked with a padlock (not included) for security.
- Divide drawers with optional metal "egg crate" dividers.

MODEL	DESCRIPTION	DRAWER SIZE (QTY.)
8	3-Drawer Unit	16"W x 5"D x 11-1/2"L (3)
2	4-Drawer Unit	16"W x 5"D x 17-1/2"(4)
25	Drawer Divider Assembly	No. 2 Drawer (1)
26	Drawer Divider Assembly	No. 8 Drawer (1)

BE MORE EFFICIENT WITH INVENTORY THAT IS READY TO GO WHEN AND WHERE YOU ARE.

Versatile, lightweight, durable, convenient and mobile - these **Portable Parts Cases** are perfect for the tech who needs to carry small parts and inventory to the jobsite.

The impact resistant body can be organized with the included adjustable dividers. The see-through lids with snap latches make identifying contents easy.

**PPCS** 14" x 14" x 3.75" **PPCL** 14" x 14" x 6.25"



CH-EP 15.5" x 11.25" x 37.5"

**\*** FIRST AID KIT NOT INCLUDED



CHPPC5SM 16.5" x 14" x 35"



Add a single **CH1514SGL 15" x 14" x 12"** or double **CH-1514DBL 15" x 14" x 12"** 

**Case Holder** to an existing shelf to house included cases that stay put while in transport.

## INCORPORATE THE PORTABLE PARTS CASES INTO YOUR VAN WITH THE STORAGE OPTION THAT FITS YOUR NEED.

Three different **Case Holder** options give you the ability to house multiple Portable Parts Cases near the vehicle door for easy access to grab-and-go. The **CH-EP** and **CHPPC5SM** include a tray that holds an optional first aid kit and feature slanted shelves.

The **CHPPC4S** includes four PPCS cases and each shelf has a retaining lip to keep cases in place.



CHPPC4S 14.5" x 11.5" x 18"

#### KEEP WORK ORDERS AND INVOICES ORGANIZED AND SECURE WITH ADRIAN'S STORAGE FILES.

#### **TDC12 Tech Desk**



#### **Tech Desk Center Console**

- Lid tray with non-slip coating to protect your electronics from sliding while driving.
- Ignition triggered USB ports keep your electronics charged without draining your vehicle battery.
- Interior LED lights make it easy to see your stored materials.
- Non-slip internal organization to protect electronics from banging against metal during your commute.
- Lockable lid keeps your valuable electronics safe and secure when you're away from your vehicle.
- Easy access to your clip board.



CCD12 Center Console CCDLTH Center Console Laptop Holder CCDHF12 Center Console Hanging File

#### **Aluminum Lock Box**

- Stores valuable tools and paperwork.
- Gas shock safely opens and closes the large lid.
- The large lock will accommodate a padlock or hockey puck style lock (not included.)
- Designed to mount on the van floor facing out the side or rear doors.
- Aluminum construction with powder coat black paint.

**LKB1 Lock Box** 20" W, 14.5" H, 25" D




#### **Literature Files**

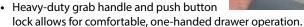


- **1: CB5 5-Slot Literature Rack** Mount on partition or other vertical surface. 2-1/2" deep pockets. Overall size: 12"W, 24"H, 2-1/2"D.
- **2: CB7 7-Slot Literature Rack** Mount on partition or other vertical surface. 6-3/4" deep pockets. Overall size: 14-3/4"W, 28-7/8"H, 7"D.
- **3: 17A 6-Shelf Catalog File** Designed for catalogs but also serves to store a variety of materials between the 3" shelf spacings. Overall size: 11"W, 24"H, 12"D.
- **4: 43 3-Shelf Literature Rack** Fits in narrow spaces. It has three tilted shelves. Perfect for binders and catalogs. Overall size: 6" W, 34" H, 12" D.
- **5: BH4 4-Slot Literature Rack** Designed to mount on partition or almost any vertical surface. Excellent for binders. Each pocket is 2 1/2" deep. Overall size: 12-3/4" W, 19-1/2" H, 2-1/2" D.
- **6: CB2 2-Book File** Mounts on the floor between front seats and partition. Holds folders 12"H x 10-1/2"D. Overall size: 6"W, 14"H, 12"D.
- **7: CB3 3-Book File** Mounts on cabinet tops or on the floor. Multiple units can be flush-mounted. Holds folders 12"H x 10-1/2"D. Overall size: 10-3/4"W, 14"H, 12"D.
- **8: CB4 Utility Box** Stores a variety of printed material. Also suitable for keeping tools, safety glasses, gloves and other items. Hinged lid. Overall size: 12"W, 12"H, 14"D.

# Express / Savana / City Express ADRIAN'S FLOOR DRAWER IS THE FINEST FLOOR STORAGE UNIT YOU CAN BUY.



- 14 Gauge steel outer cabinets are constructed with top channel cross support members for strength and rigidity.
- Drawers are constructed with double sidewalls to prevent bowing and to accommodate items up to 48" in length.
- The anti-slam latch stops drawers from completely closing without positive latch activation.



- Durable powder coat finish will provide years of rugged service.
- · Easy glide drawers with full width recessed conveyor roller at front and hardened steel roller bearings at rear.
- Install at rear or side doors, and units can be stacked.







## **FLOOR DRAWER DEEP SERIES**

MODEL	DESCRIPTION	CABINET SIZE	DRAWER SIZE	FLOOR DRAWER	DIVIDER (QTY.)
				TRACTION KIT	
SA-10	Single Compartment Floor Drawer	10"W x 12"H x 51-1/2"D	9-5/8"W x 8-1/2"H x 48-1/2"D	TK10	DV9(5)
SA-20	Single Compartment Floor Drawer	20"W x 12"H x 51-1/2"D	19-5/8"W x 8-1/2"H x 48-1/2"D	TK20	DV19(5)
SA-40	Triple Compartment Floor Drawer	40"W x 12"H x 51-1/2"D	9-5/8"W x 8-1/2"H x 48-1/2"D (2)	TK40	DV9(10)
			19-5/8"W x 8-1/2"H x 48-1/2"D		DV19(5)







**FLOOR DRAWER SHALLOW SERIES** Floor Drawer quality in a lower profile

MODEL	DESCRIPTION	CABINET SIZE	DRAWER SIZE	FLOOR DRAWER TRACTION KIT	DIVIDER (QTY.)
SAJ-10	Single Compartment Floor Drawer	10"W x 8-1/2"H x 51-1/2"D	9-5/8"W x 5-1/4"H x 48-1/2"D	TK10	DVJ9(5)
SAJ-20	Single Compartment Floor Drawer	20"W x 8-1/2"H x 51-1/2"D	19-5/8"W x 5-1/4"H x 48-1/2"D	TK20	DVJ19(5)
SAJ-30	Double Compartment Floor Drawer	30"W x 8-1/2"H x 51-1/2"D	9-5/8"W x 5-1/4"H x 48-1/2"D	TK30	DVJ9(5
			19-5/8"W x 5-1/4"H x 48-1/2"D		
SAJ-40	Triple Compartment Floor Drawer	40"W x 8-1/2"H x 51-1/2"D	9-5/8"W x 5-1/4"H x 48-1/2"D (2)	TK40	DVJ9(10)



Anti-slam latch

#### Floor Drawer Traction Kits are available to provide a positive friction surface for better footing. Traction Kits are 4" wide, self-adhesive strips.

**Floor Drawer Dividers** are available and are sold individually.

#### FLOOR DRAWERS

- Adrian Steel exclusive Anti-Slam latch keeps drawer from closing without positive latch activation. The only aluminum drawer in the industry with this feature!
- An automotive grade lock keeps expensive cargo secure and the adjustable divider helps keep contents segmented.
- The integral latch keeps the drawer open when you are on an incline and closed when you're done!
- · Heavy duty grab handles and ball bearing slides allow the drawer to open and close with ease.
- Can be stacked to utilize large cubic storage areas.
- 24" deep units have a weight capacity of 350 lbs. and the 36" deep have a 325 lb. weight capacity.



#### ADRIAN'S BLUE BIN SYSTEM IS PERFECT FOR VISUAL INVENTORY MANAGEMENT.

- 6" and 12" bins maximize the ADseries shelf space.
- The innovative rail system locks the bins in place on the shelf.
- The bins can nest on top of each other when at the job site or in the warehouse getting filled to go.
- Add a label to the front so you can find parts quickly
- Each bin can accommodate one optional divider.

Order our predefined bin systems or create your own configuration of bins. Please note that the bins and the rail are a system. To obtain all the features listed above, both must be ordered.





SBIN060614





MODEL	DESCRIPTION
SBIN060614	Snap In Bin
SBIN120614	Snap In Bin
SBINDIV	Snap In Bin Divider
BR36212	Bin Set for Adjustable Shelving
BR76012	Bin Set for Adjustable Shelving
SRAILAD26	26" Bin Rail
SRAILAD32	32" Bin Rail
SRAILAD44	44" Bin Rail
SRAILAD50	50" Bin Rail

#### PROTECT YOUR VAN AND CARGO WITH ADRIAN STEEL FLOOR MATS.



**Floor Mats** are die-cut for wheelwells and meet flammability test MVSS 302. Made of 3/16"rubber, diamond corrugated pattern. Side stepwell and seat pedestals require some trimming.

**88-2** Workmat

88-9 Workmat Kit

#### SAFELY TRANSPORT REFRIGERANT TANKS IN AN ADRIAN STEEL TANK RACK.



Vertically carry 30-lb. and 50-lb. refrigerant tanks securely in your van. Tank Racks can be installed for easy access from the side or rear van doors. Racks feature 14-gauge tubular steel frames welded for strength with sloped cradles and nylon straps. The optional **WTRTRAY** provides a storage area mounted on top of the welded tank racks.\* The tray can be mounted to any size tubular tank rack.

MODEL	DESCRIPTION
WTR130250	(1) 30 lb & (2) 50 lb tanks
WTR230150	(2) 30 lb & (1) 50 lb tanks
WTR330	(3) 30 lb tanks
WTR350	(3) 50 lb tanks
WTR430	(4) 30 lb tanks
WTRTRAY	Welded Tank Rack
WIRIRAT	Shelf Kit



\*Please confirm the location of the tank rack and tray, some interior locations will not accommodate the tray due to the contour of the vehicle.







**1: DST21 Door Storage Tray** offers convenient access to parts and tools. Overall size: 20" W, 4" D, 8" H

2: Aerosol Can Tray secure cans for easy access.

ACT3 - 3-Place Aerosol Can Holder

ACT4 - 4-Place Aerosol Can Holder

- **3: 14 Step Stool** has a wide base and is 12" high. Stool can be used with a workbench or as an auxiliary step. Top measures 10" x 20" One size.
- 4: TA2 Hard Hat Holder secures hat to partition or shelving.
- **5: VMA36 Vise Mount Assembly** is floor mounted and telescopes out beyond side or rear cargo doors when fully opened. Measures 36" closed and 60" open.
- **6: Touch-Up Paint** in spray cans match Steel-Cote<sup>™</sup> finish. Three colors:

STP12G - Gray STP12W - White STP12B - Black

7: **Door Tray** comes with two dividers and has optional lid for containment.

DT21 - Door Tray Overall size: 18" W, 4" D, 4" H

DTL21 - Door Tray Lid for DT21 only

DTWL21 - Door Tray w/ Latching Lid Overall size: 20" W, 4" D, 4" H

**8: Hooks** organize a variety of cargo in easy-to-access locations.

**UH10** - Utility Hook

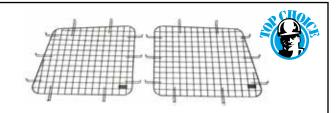
UH25 - Utility Hook

**UH50** - Utility Hook

- 4-hook bar

**9: Parts Tray** features a 2" deep shelf lip. Can be mounted to cabinet and drawer modules for added top storage.

**4A** - Parts Tray Overall size: 36" W, 12" D, 2" H **4B** - Parts Tray Overall size: 18" W, 12" D, 2" H



Wire Window Screens add security to cargo area windows.

**60-25 & 60-26** Passenger Side Sliding Door Security Screen

**60-21 & 60-22** Passenger Side Hinged Door Security Screen

60-23 & 60-24 Driver & Passenger Side Rear Door Security Screen

60-NV2 Rear Doors Security Screen Kit


60-120 Driver Side Rear Door Security Screen

60-121 Passenger Side Rear Door Security Screen









- 1: CRH2 Cable Reel Holder features a durable frame, two steel shafts that holds up to a 15-1/2" diameter reel by 14"wide. Overall size: 19-1/8" W, 16" D, 44-7/8" H
- 2: KDRH2 2-Bar Wire Reel Holder holds large spools up to 16" wide and 18" in diameter. Spools nest on conveyor rollers. Includes tie-down chains with neoprene covers. Overall size: 18" W, 46" H, 18" D
- 3: WRH5 5-Bar Spool Holder Five removable bars hold wire spools up to 6" in diameter. Reel Holder mounts to shelf ends or any vertical surface. Overall size: 12" W, 25" H, 4" D
- 4: End Panel Reel Holder Bar mounts between ADseries shelf end panels for easy access to spools of cable and wire.

**KDRH1426** - Wire Reel Holder **KDRH1432** - Wire Reel Holder

**KDRH1444** - Wire Reel Holder **KDRH1450** - Wire Reel Holder

## FINALLY!

## A LADDER RACK DESIGNED AROUND YOU... NOT YOUR VEHICLE.

Introducing the All-New Drop-Down Ladder Rack from Adrian Steel!



Enhancements to our proven Drop-Down design allows for the use of our versatile aluminum conduit carriers **80-1LR** and **80-2LR**. Additionally, we replaced the modified crossbar of the old kit with a new square tube that allows for a new clamp bracket which greatly improves the ease of adjustment to carry step and extension ladders.

**DDLR61GM2** - Passenger Side Drop Down Ladder Rack

**DDLR63GM2** - Dual-Sided Drop Down Ladder Rack

**DDLR64GM2** - Drop Down, Grip Lock Combo Ladder Rack **DDLRSLK2** - Adjustable Step

Ladder Kit


The new, simpler design makes it easier to install and adjust. The aluminum build of the rack reduces corrosion and keeps your ladder rack looking like new. It will accomodate a variety of ladders and safely secure them for transport.

Technicians that are 5'-5" or taller can safely load and unload the ladder because of the lower, more ergonomic load and unload height. Durability testing ensures that the rack will stand the test of time and perform as it should for many years.



## **EXCLUSIVE!**

With the turn of a knob, you can quickly adjust the rack to fit a wide variety of ladders.



Standard rack accommodates 28' extension ladder and 10' step ladder – short step ladders will need optional step ladder kit and up to 32' extension ladder with extension ladder kit.

## ALL-NEW & COMPLETELY REDESIGNED ALUMINUM GRIP-LOCK RACK

Off-the-Roof, Angled Design Offers a Lower Reach Height than Traditional Grip-Lock Racks.



Adrian Steel's completely redesigned grip-lock style ladder rack is designed to make your job easier when loading and unloading your ladders. The innovative "tilt angle" design offers a lower reach height than traditional grip lock style racks. Technicians that are 5'7" or taller can safely load and unload ladders with out having to climb up on something.

Our improved Gen. 2 Grip-Lock design now features an inner rail that comes standard. This rail allows for maximum adjustment and ease of use with the step ladder kit for many types of step ladders. Also, we have repositioned the location of the handle and allowed for the handle and latch to be repositioned if needed based on the step ladder.

Standard rack accommodates 28' extension ladder and 10' step ladder – short step ladders will need optional step ladder kit and up to 32' extension ladder with extension ladder kit.

The all-new Grip-Lock Ladder Rack is an economical option that will look great and perform effortlessly for many years on your van!

#### **GRIP-LOCK LADDER RACK FOR CITY EXPRESS**



The City Express Grip-Lock Rack features an all aluminum design with a natural finish for the best in quality and longevity. The Grip-Lock mounts directly to pre-existing mounting points in the City Express roof, no drilling is required for installation. Available in single and double configurations.

Tip: Adjusting the clamp brackets for your ladder is important to keep the ladder safe and secure.



STYLE	MODEL	DESCRIPTION
EXPRESS/SAVANA		
SERIES 61	61-1	Single Lock-Down
SERIES 63	63-1	Double Side Ladder Rack
SERIES 64	64-1	Dual-Sided Grip Lock w/ Extension & Step Ladder Kit
CITY EXPRESS		
SERIES 61	61-NV2	Single Grip Lock Ladder Rack
SERIES 63	63-NV2	Double Grip Lock Ladder Rack
ACCESSORIES		
Step Ladder Kit	68-3	Step Ladder Support Kit
Extension Kit	69-4	Ladder Rack Extension Kit
Rail Cover Kit	76	Protective cover for all ladder rack rail and horn
Conduit Carrier	80-1	Conduit Kit
Conduit Carrier	80-2	Conduit Kit
Conduit Carrier	70-1	Conduit Kit w/ Round End Caps
Conduit Carrier	70-2	Conduit Kit w/ Round End Caps

## Grip-Lock Rack Accessories

## Express / Savana / City Express

#### CUSTOMIZE YOUR GRIP LOCK LADDER RACK FOR YOUR LADDER CARRYING NEEDS.











**69-4 Ladder Rack Extension Kit** Ladder rack extension kits add 24" to overall length for longer ladders. Kit includes plastisol side rails and cross support with two polymer ladder pads.

**68-3 Step Ladder Support Kits** Carry step ladders shorter than the distance between the front and rear cross supports. Kit includes one polymer adhesive-back ladder pad.

**76 Grip Lock Outer Rail Cover Kit** Protect your fiberglass ladders from wear. Kit includes covers for ladder rack horn and rail to protect ladder from contact damage.

**80-1, 80-2 Conduit Kit** feature a lift-up door for easy access and lockable swivel closure for security.

**70-1, 70-2 Conduit Kit w/ Round End Caps**(not shown) includes cast aluminum hinged lid and end cap, two stainless steel U-bolts, sealant and fasteners. Use with PVC pipe schedule 40 (not supplied.)

#### 2B STEEL UTILITY RACK FOR EXPRESS/SAVANA

- The new design has eliminated much of the welding. This feature reduces corrosion up to 80% more compared to similar goal-post style racks!
- The uprights are fully plastisoled to protect against wear and reduce ladder fatigue.
- Uprights feature a number of attachment points for securing cargo straps.
- Designed to fit GM Express and Savana full size vans.
- Weather resistant cross bar is not cut to fit or perforated in any way improving longevity of the rack.
- Available in our durable black or white powder coat paint.
- Optional center bar supports shorter lengths and provides center support.

MODEL	DESCRIPTION
1BRS-B	Center Cross Bow Kit
1BRS-W	Center Cross Bow Kit
2BRS-B	Steel Two Bar Black
2BRS-W	2-Bar Utility Rack
SSK-BS	Side Stop Kit for 2BRS-B
SSK-WS	Side Stop Kit for 2BRS-W



#### **2B ALUMINUM UTILITY RACK FOR EXPRESS/SAVANA**

- Extra wide mount foot and welded tie hooks
- No drilling or cutting required to install prevents exposing metal to the weather.
- Available in our durable black or white powder coat paint.
- Upright caps protect ladders when loading and unloading.
- Optional center bar supports shorter lengths and provides center support.
- Designed to fit GM Express and Savana full size vans.

MODEL	DESCRIPTION
1BAR-B	Center Cross Bow Kit
1BAR-W	Center Cross Bow Kit
2BAR-B	2-Bar Utility Rack
2BAR-W	2-Bar Utility Rack
SSK-BA	Side Stop Kit Black
SSK-WA	Side Stop Kit for 2BAR-W



#### **ALUMINUM UTILITY RACK FOR CITY EXPRESS**

The most flexible rack in the market, the 2BNV2 features an all aluminum design that allows you to maximize the roof of the City Express. No drill installation and an innovative rail system allows the user to easily reposition the crossbows where they are needed. **2BNV2 - 2-Bar Utility Rack** 



#### PERIMETER RACK FOR EXPRESS/SAVANA



MODEL	DESCRIPTION
VP1	Perimeter Ladder Rack
VPE1	Side Stop Kit for 2BRS-W
CC17	Center Crossbar for Van Perimeter Rack
RR5	Utility Rack Rear Roller
VAN ACCESS	ORIES
AS12	Bumper Mounted Step
BS6VP	VP1 Beacon/Strobe Mounting Bracket
LS3VP	Ladder Stop Kit for VP1
RS4	Square Ratchet Strap

#### **PERIMETER RACKS**

The VP1 Cargo Rack is designed to fit Express and Savana full size vans. Gutter mounted design requires no drilling. Crossmembers spaced from front bar are 52″, 113″ and 130″ to slantdown rear bar.

- VPE1 Side Stop Kit for 2BRS-W
- Extend front of rack 30" with additional crossmember for extended long wheelbase full-size vans only.

#### **FEATURES & BENEFITS**

- Maximize carrying capacity of van.
- Frame constructed from 2" x 1" 13 GA square tube.
- All racks include rope hooks for easy tie-down.
- Slantdown rear section eases loading.
- Powder coat paint finish for lasting protection.



**Grab Handle** 

Conduit Kit

Conduit Kit

SH12

80-1

80-2

VP1 only. Includes two
U-bolts for mounting. **RS4 Square Ratchet Strap**safely ties down cargo.
Locking ratchet action handle with 7 x 1.5" strap. Fits
VP1 only.

BS6VP VP1 Beacon/ Strobe Mounting Bracket raises light above rack for improved visibility.

**RR5 Utility Rack Rear** 

Roller makes all your cargo

easy-on and easy-off. Fits

LS3VP Ladder Stop Kit for VP1

provides rung stop and tie off point for ladders.

#### STORING LADDERS INSIDE YOUR WORK VAN IS EASY AS 1, 2, 3, WITH OUR LADDER KEEPER.

Designed to be loaded from outside the vehicle, the Ladder Keeper features a spring-loaded clamp that holds the ladder securely in place. Just set the top of the ladder in the front clamp bracket and push it forward until the bottom of the ladder sits in the rear clamp bracket. Can be mounted to the ceiling or wall of the vehicle to keep ladders inside

and out of the elements.




Simply press ladder inward to release rear ladder rung from the rear clamp bracket.



Walk the ladder back as the front clamp bracket glides on the track.



Remove front rung from the front clamp bracket and you're ready to go to the job site!



**Ladder Keeper** includes all parts needed to carry up to a 6' ladder in a regular wheelbase van and an 8' ladder in a long wheelbase van. To accommodate larger vehicles or ladders, you will require the LKX extension that provides 4' of additional track.

**LK8** - Ceiling Ladder Holder

**LKX -** Ceiling Ladder Holder Extension

#### STORAGE SOLUTIONS THAT STAND UP TO THE JOB.

General Contractor packages feature flexibility with adjustable shelving and drop in dividers that can be configured for what you need today and adjusted for what you need down the road. Complete the package with a ladder or cargo rack, a driver data file to organize your paperwork, and a graphic to turn your vehicle into a billboard for your business.

#### **GENERAL SERVICE STARTER**

#### **PACKAGE**

**4317G** GM FSV long wheelbase **4317GX** GM FSV x-long wheelbase

ITEM	MODEL	DESCRIPTION	QTY
1	AD44FP	Adjustable 3-Shelf Unit	3
2	RKFSVLWB	Mounting Rail Kit	1
3	DV14C8	14" Shelf Dividers	1
4	919	3-Drawer Unit w/ Lock	1
5	S1M2HC2FSV	Steel Partition Panel Kit w/ Visibility & Door Kit	1
6	UH50	Utility Hook	2
7	DK4208	Door Kit w/ Open Back	2
8	TA1	4-Hook Bar	1
9	19	2-Drawer Unit w/ Lock	1
10	DC6	3-Drawer Unit	1
11	BRK14EPS	End Panel Mounting Bracket	2
12	WKC2FSVGM	Partition Wing Kit	1

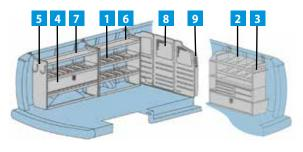


## All Trade Packages include a steel cargo partition.

#### 2256G GENERAL SERVICE STARTER PACKAGE

GM Full-Size Long Wheelbase Vans

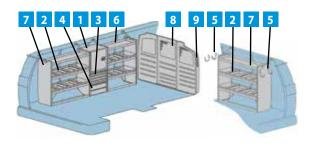
ITEM	MODEL	DESCRIPTION	QTY
1	DV14	Shelf Divider	14
2	MD507	Shelf and Drawer Module	1
3	TA1	4-Hook Bar	1
4	DK552	Door Kit w/ Back Panel	1
5	UH50	Utility Hook	2
6	HD-42FP	3-Shelf Unit	1
7	HD-52FP	3-Shelf Unit	1
8	S1M2C2FSV	Steel Partition Panel Kit w/ Visibility	1
9	WKC2FSVGM	Steel Partition Mounting Kit w/ Visibility	1



#### 2257G GENERAL SERVICE STARTER PACKAGE

GM Full-Size Long Wheelbase Vans

HEM	MODEL	DESCRIPTION	QIY
1	12	Adjustable Single Shelf Cabinet w/ Lock	1
2	DV14	Shelf Divider	16
3	9	Four Drawer Shallow	1
4	19	2-Drawer Unit w/ Lock	1
5	UH50	Utility Hook	4
6	HD-32FP	3-Shelf Unit	1
7	HD-42FP	3-Shelf Unit	2
8	S1M2C2FSV	Steel Partition Panel Kit w/ Visibility	1
9	WKC2FSVGM	Steel Partition Mounting Kit w/ Visibility	1



# Make your van WORK READY with a drop-down ladder rack or versatile cargo rack.



#### MAXIMIZE YOUR CARGO VAN STORAGE VOLUME WITH 44 SERIES WELDED SHELVING.

## **4135G GENERAL CONTRACTOR PACKAGE GM Full-Size Long Wheelbase Vans**

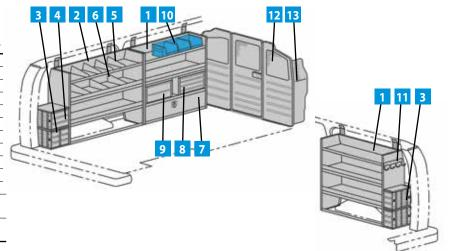
ITEM	MODEL	DESCRIPTION	QTY
1	4442	Welded 3-Shelf Unit	1
2	4450	Welded 3-Shelf Unit	1
3	4432	Welded 3-Shelf Unit	1
4	DK550	Door Kit	1
5	DV44U4	Top Shelf Divider Kit	1
6	TA1	4-Hook Bar	2
7	CL1446R	Adjustable 3-Shelf Cabinet w/ Lock	1
8	9	4-Drawer Unit w/ Lock	1
9	19	2-Drawer Unit w/ Lock	1
10	DC12	3-Drawer Unit	1
11	DC6	3-Drawer Unit	3
12	DK544	Door Kit	1
13	28	Parts Bin	3
14	S1M2HC2FSV	Steel Partition Panel Kit w/ Visibility & Door Kit (not pictured)	1
15	WKC2FSVGM	Steel Partition Mounting Kit w/ Visibility (not pictured)	1





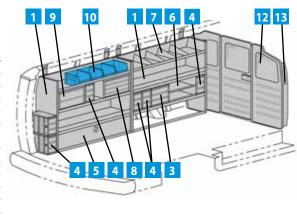
## **4136G INDUSTRIAL SERVICES PACKAGE GM Full-Size Long Wheelbase Vans**

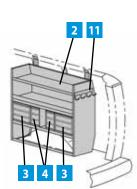
ITEM	MODEL	DESCRIPTION	QTY
1	4442	Welded 3-Shelf Unit	2
2	4450	Welded 3-Shelf Unit	1
3	DC6	Drawer Component – 6"	4
4	DC12	3-Drawer Unit	1
5	DV44U4	Top Shelf Divider Kit	1
6	DV44L1	Lower Shelf Divider	3
7	DK544	Door Kit	1
8	9	4-Drawer Unit w/ Lock	1
9	19	2-Drawer Unit w/ Lock	1
10	28	Parts Bin	3
11	TA1	4-Hook Bar	1
12	S1M2HC2FSV	Steel Partition Panel Kit w/ Visibility & Door Kit	1
13	WKC2FSVGM	Steel Partition Mounting Kit w/ Visibility	1



## **4138G GENERAL STORAGE PACKAGE GM Full-Size Long Wheelbase Vans**

ITEM	MODEL	DESCRIPTION	QTY
1	4450	Welded 3-Shelf Unit	2
2	4442	Welded 3-Shelf Unit	1
3	DC12	3-Drawer Unit	3
4	DC6	3-Drawer Unit	8
5	DK550	Door Kit	1
6	SF11218DC	Shelf for DC Drawer Units 12"d x 18"w	2
7	DV44U4	Top Shelf Divider Kit	1
8	9	4-Drawer Unit w/ Lock	1
9	19	2-Drawer Unit w/ Lock	1
10	28	Parts Bin	4
11	TA1	4-Hook Bar	1
12	S1M2HC2FSV	Steel Partition Panel Kit w/ Visibility & Door Kit	1
13	WKC2FSVGM	Steel Partition Mounting Kit w/ Visibility	1





#### STORAGE SYSTEMS THAT ARE AS FLEXIBLE AS YOU ARE.

Is there anything that you don't have in the back of your van? For all the fittings, pipe and tools that you need to transport, you need an Adrian Steel Work Ready van with the trade specific equipment you'll use to do the job and a graphics package advertising what you do.

#### **PLUMBING & HVAC STARTER PACKAGE**

4318G GM FSV long wheelbase 4318GX GM FSV x-long wheelbase

ITEM	MODEL	DESCRIPTION	QTY
1	AD44FP	Adjustable 3-Shelf Unit	3
2	RKFSVLWB	Mounting Rail Kit	1
3	DV14C8	14" Shelf Dividers	1
4	919	3-Drawer Unit w/ Lock	1
5	S1M2HC2FSV	Steel Partition Panel Kit w/ Visibility & Door Kit	1
6	WTR230150	Welded Tank Rack	1
7	19	2-Drawer Unit w/ Lock	2
8	DC6	3-Drawer Unit	3
9	DC12	3-Drawer Unit	1
10	DK4208	Door Kit w/ Open Back	2
11	TA1	4-Hook Bar	1
12	VMA36	Vice Mount Assembly	1
13	BRK14EPS	End Panel Mounting Bracket	1
14	RKAWTR	Welded Tank Rack Rail Adapter	1
15	WKC2FSVGM	Steel Partition Mounting Kit w/ Visibility	1



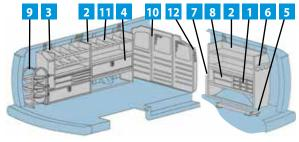
### 2251G Plumbing, Heating, & A/C Starter Package

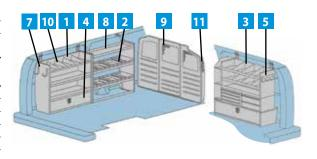
**GM Full-Size Long Wheelbase Vans** 

ITEM	MODEL	DESCRIPTION	QTY
1	DS36012H	9-Drawer Unit	1
2	4442	Welded 3-Shelf Unit	2
3	MD507	Shelf and Drawer Module	1
4	DK544	Door Kit	1
5	VMA36	Vise Mount Assembly	1
6	TA1	4-Hook Bar	1
7	TH50	Tank Holder	1
8	19	2-Drawer Unit w/ Lock	1
9	WTR230150	Welded Tank Rack	1
10	S1M2C2FSV	Steel Partition Panel Kit w/ Visibility	1
11	DV44U4	Top Shelf Divider Kit	1
12	WKC2FSVGM	Steel Partition Mounting Kit w/ Visibility	1



ITEM	MODEL	DESCRIPTION	QTY
1	4442	Welded 3-Shelf Unit	1
2	DV14	Shelf Divider	6
3	MD507	Shelf and Drawer Module	1
4	DK544	Door Kit	1
5	TA1	4-Hook Bar	1
6	DTWL21	Door Tray w/ Latching Lid (not shown)	2
7	UH50	Utility Hook	2
8	HD-42FP	3-Shelf Unit	1
9	S1M2C2FSV	Steel Partition Panel Kit w/ Visibility	1
10	DV44U4	Top Shelf Divider Kit	1
11	WKC2FSVGM	Steel Partition Mounting Kit w/ Visibility	1







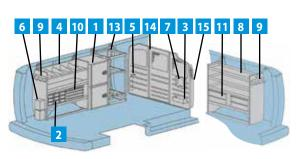
# IF IT IS YOUR JOB TO KEEP UP WITH THE LATEST TECHNOLOGY, IT'S OUR JOB TO KEEP THAT TECHNOLOGY ORGANIZED AND EASILY ACCESSIBLE!

Cable TV interiors are designed specifically for service technicians who need to make fast and efficient service and installation calls. Divided shelving and composite drawers are perfect for keeping connectors, adapters, wall plates, cables, splitters and every other small component organized and in its place.

#### 2258G CABLE STARTER PACKAGE

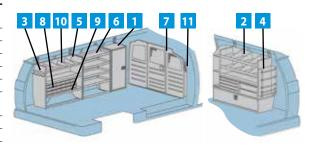
GM Full-Size Long Wheelbase Vans

ITEM	MODEL	DESCRIPTION	QTY
1	1	Adjustable Single Shelf Cabinet w/Lock	2
2	DS36012H	9-Drawer Unit	1
3	PA9	First Aid Tray	1
4	4442	Welded 3-Shelf Unit	1
5	PA8	Fire Extinguisher	1
6	PA7	Reflector Kit w/ Bracket	1
7	TA2	Hard Hat Holder	1
8	50-42	4-Shelf Unit	1
9	TA1	4-Hook Bar	2
10	9	4-Drawer Unit w/ Lock	1
11	19	2-Drawer Unit w/ Lock	2
12	CCD12	Center Console	1
13	KDRH2	2-Bar Wire Reel Holder	1
14	S1M2C2FSV	Steel Partition Panel Kit w/ Visibility	1
15	DV44U4	Top Shelf Divider Kit	1
15	WKC2FSVGM	Steel Partition Mounting Kit w/ Visibility	1



## 3230G SATELLITE INSTALLATION STARTER PACKAGE

ITEM	MODEL	DESCRIPTION	QTY
1	CL1446R	Adjustable 3-Shelf Cabinet w/ Lock	1
2	MD507	Shelf and Drawer Module	1
3	TA1	4-Hook Bar	1
4	WRH5	5-Bar Spool Holder	1
5	4442	Welded 3-Shelf Unit	1
6	50-32	4-Shelf Unit	1
7	S1M2HC2FSV	Steel Partition Panel Kit w/ Visibility & Door Kit	1
8	36	18-Drawer Unit	1
9	39	Riser	1
10	DV44U4	Top Shelf Divider Kit	1
11	WKC2FSVGM	Partition Wing Kit	1
		· · · · · · · · · · · · · · · · · · ·	







#### KEEP EVERYTHING IN IT'S PLACE AND EASILY ACCESSIBLE.

Time is money, and no one wants to pay you to dig through your van to find the connectors, junction boxes or tools you need to do the job. You don't want to wait either, so get your interior, ladder rack and graphics wrap all done at one place.

#### **ELECTRICAL & GAS STARTER PACKAGE**

4319G GM FSV long wheelbase **4319GX** GM FSV x-long wheelbase

ITEM	MODEL	DESCRIPTION	QTY
1	AD44FP	Adjustable 3-Shelf Unit	3
2	RKFSVLWB	Mounting Rail Kit	1
3	DV14C8	14" Shelf Dividers	1
4	919	3-Drawer Unit w/ Lock	1
5	S1M2HC2FSV	Steel Partition Panel Kit w/ Visibility & Door Kit	1
6	WRH5	5-Bar Spool Holder	1
7	19	2-Drawer Unit w/ Lock	1
8	DK4208	Door Kit w/ Open Back	2
9	DC6	3-Drawer Unit	3
10	DC12	3-Drawer Unit	1
11	9	4-Drawer Unit w/ Lock	1
12	TA1	4-Hook Bar	1
13	BRK14EPS	End Panel Mounting Bracket	3
14	WKC2FSVGM	Partition Wing Kit	1

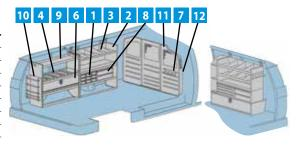


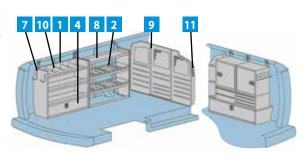
## 2252G **ELECTRICAL STARTER PACKAGE GM Full-Size Long Wheelbase Vans**

ITEM	MODEL	DESCRIPTION	QTY
1	DS36012H	9-Drawer Unit	1
2	4442	Welded 3-Shelf Unit	1
3	DV44U4	Top Shelf Divider Kit	1
4	DV14	Shelf Divider	8
5	MD507	Shelf and Drawer Module	1
6	DK542	Door Kit w/ Back Panel	1
7	TA1	4-Hook Bar	2
8	19	2-Drawer Unit w/ Lock	1
9	HD-42FP	3-Shelf Unit	1
10	WRH5	5-Bar Spool Holder	1
11	S1M2C2FSV	Steel Partition Panel Kit w/ Visibility	1
12	WKC2FSVGM	Steel Partition Mounting Kit w/ Visibility	1
ITEM	MODEL	DESCRIPTION	OTV

## 2262G **ELECTRICAL STARTER PACKAGE**

ITEM	MODEL	DESCRIPTION	QTY
1	4442	Welded 3-Shelf Unit	1
2	DV14	Shelf Divider	6
3	MD506	Shelf and Drawer Module	1
4	DK544	Door Kit	1
5	TA1	4-Hook Bar	1
6	DTWL21	Door Tray w/ Latching Lid (not shown)	2
7	UH50	Utility Hook	2
8	HD-42FP	3-Shelf Unit	1
9	S1M2C2FSV	Steel Partition Panel Kit w/ Visibility	1
10	DV44U4	Top Shelf Divider Kit	1
11	WKC2FSVGM	Steel Partition Mounting Kit w/ Visibility	1







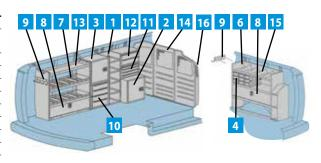
#### THE KEY TO BEING A MOBILE LOCKSMITH IS HAVING EVERYTHING YOU NEED WHEREVER YOU ARE.

Whether you are helping stranded motorists get back into their vehicle or installing a home security system, having everything needed for the job will keep your work day or night operating efficiently.

2253G ALARM PACKAGE

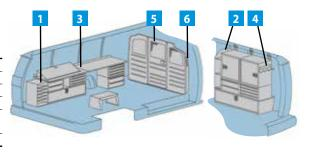
GM Full-Size Long Wheelbase Vans

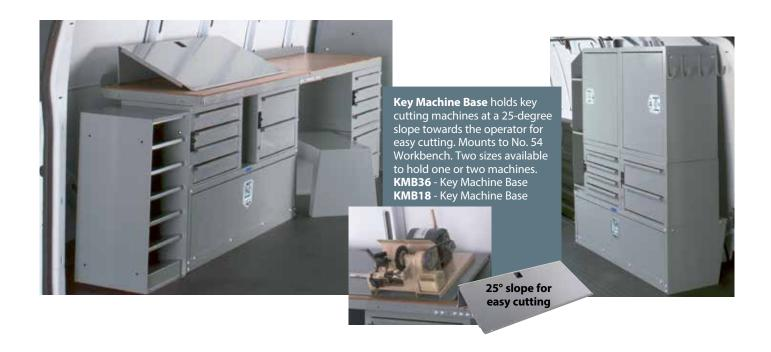
ITEM	MODEL	DESCRIPTION	QTY
1	33	KD Shelf Rack	1
2	1	Adjustable Single Shelf Cabinet w/Lock	1
3	12	Open Side Shelf Cabinet	1
4	DC6	3-Drawer Unit	3
5	43	3-Shelf Literature Rack	1
6	4442	Welded 3-Shelf Unit	1
7	DV14	Shelf Divider	8
8	DK544	Door Kit	2
9	TA1	4-Hook Bar	2
10	2	Four Drawer Medium	1
11	9	4-Drawer Unit w/ Lock	1
12	19	2-Drawer Unit w/ Lock	1
13	HD-42FP	3-Shelf Unit	1
14	S1M2C2FSV	Steel Partition Panel Kit w/ Visibility	1
15	DV44U4	Top Shelf Divider Kit	1
16	WKC2FSVGM	Steel Partition Mounting Kit w/ Visibility	1



#### 2255G LOCKSMITH STARTER PACKAGE

ITEM	MODEL	DESCRIPTION	QTY
1	17A	6-Shelf Catalog File	1
2	MD506	Shelf and Drawer Module	1
3	MD608	Workbench Module	1
4	TA1	4-Hook Bar	1
5	S1M2HC2FSV	Steel Partition Panel Kit w/ Visibility & Door Kit	1
6	WKC2FSVGM	Partition Wing Kit	1





# THE ONLY VAN INTERIOR DESIGNED AROUND THE AUTOMOTIVE GLASS REPAIR PROFESSIONAL. FEATURING BURCO GLASS RACKS.

Burco S-Series glass racks fit any van and are ideal for loading and unloading from the top or side. They are very adaptable with a variety of widths and mast extensions to best fit your application.





The 45047 Burco Glass Rack accommodates up to 11 windshields. Designed for modern windshields with six 14.5" and six 23.5" divider posts. The glass rack can transport both taller windshields and smaller glass panels safely. Each post is surrounded with a protective foam cover and a twist and lock top to keep your glass safe and secure.



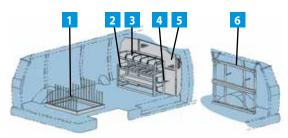
#### **Auto Glass Storage Station**

Store all your window prep supplies (glass primers, razor blades, cleaning supplies, power and hand tools) on the Storage Station. The removable blue bins allow you to take parts with you. The AGSS24 measures 36" high by 12" deep by 42" long.



#### **Trim Weld Storage**

Safely store windshield gaskets with the AGTW4. Easily pull out the length you need and forget about damaged material that costs time and money! Accommodates 24" by 24" boxed gaskets and most sizes of round gasket containers.



#### 4145G AUTO GLASS STARTER PACKAGE GM Express / Savana LWB

ITEM	MODEL	DESCRIPTION	QTY
1	45047	S-111524B Burco Auto Glass Rack	1
2	AGSS24	Auto Glass Storage Station	1
3	28	Parts Bin	5
4	AGSCH2	Suction Cup Holder	1
5	X1FSV	Steel Partition w/ Visibility	1
6	AGTW4	Auto Glass Trim Weld Storage	1
7	WKX1FSVGM	Steel Partition Mounting Kit w/ Visibility	1

## Express Access / Savana Pro

#### EXPRESS ACCESS & SAVANA PRO UPFITS PROVIDE EASY ACCESS AND FLEXIBLE STORAGE.

Side panels allow access to bins, drawers and shelving for easy access from the outside of the van.

2940G **COMMERCIAL STARTER PACKAGE** 

**GM Pro/Access Full-Size Long Wheelbase Vans** 

2942G

**PACKAGE** 

**HVAC STARTER** 

**GM Pro/Access Full-Size** 

**Long Wheelbase Vans** 

ITEM	MODEL	DESCRIPTION	QTY
1	24	Parts B	10
2	DK552A	Door Kit	1
3	AP6	3-Shelf Unit	1
4	919	3-Drawer Unit w/ Lock	1
5	MB121	Driver Side Front Mounting Bracket	1
6	MB122	Driver Side Rear Mounting Bracket	1
7	MB123	Passenger Side Mounting Bracket	1
8	AP1	3-Shelf Unit	1
9	AP2	3-Shelf Unit	1
10	S1M2HC2FSV	Steel Partition Panel Kit w/ Visibility	1
10	311VI2HC2F3V	& Door Kit	'
11	WKC2FSVGM	Partition Wing Kit	1
ITEM	MODEL	DESCRIPTION	ОТҮ

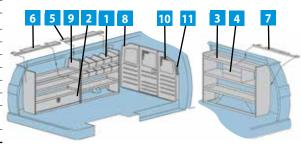
4

12

FR42 Floor Rail 42" DV14 Shelf Divider Parts Bin 24 DK544 Door Kit VMA 36 Vise Mount Assembly TA1 4-Hook Bar TH50 Tank Holder SA-10 9 WTR230150 Welded Tank Rack

2 Single Compartment Floor Drawer 10 919 3-Drawer Unit w/ Lock 11 MB121 **Driver Side Front Mounting Bracket** Driver Side Rear Mounting Bracket 12 MB122 13 MB123 Passenger Side Mounting Bracket 14 AP1 3-Shelf Unit 15 AP3 3-Shelf Unit

AP 5 KD Shelf Unit 16 Steel Partition Panel Kit w/ Visibility S1M2HC2FSV 17 1 & Door Kit 18 WKC2FSVGM Partition Wing Kit



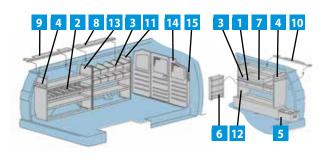
2941G **ELECTRICAL STARTER PACKAGE** 

**GM Pro/Access Full-Size Long Wheelbase Vans** 

ITEM	MODEL	DESCRIPTION	QTY.
1	FR42	Floor Rail 42"	1
2	DV14	Shelf Divider	5
3	24	Parts Bin	12
4	TA1	4-Hook Bar	2
5	SA-10	Single Compartment Floor Drawer	1
6	WRH5	5-Bar Spool Holder	1
7	919	3-Drawer Unit w/ Lock	1
8	MB121	Driver Side Front Mounting Bracket	1
9	MB122	Driver Side Rear Mounting Bracket	1
10	MB123	Passenger Side Mounting Bracket	1
11	AP1	3-Shelf Unit	1
12	AP3	3-Shelf Unit	1
13	AP4	3-Shelf Unit	1
14	S1M2HC2FSV	Steel Partition Panel Kit w/ Visibility & Door Kit	1
15	WKC2FSVGM	Partition Wing Kit	1











## Express / Access



#### **POLY LINER INTERIOR**

- Protect your GM van from the inside with a Protecto-Van Liner Kit.
- Designed to minimize the damage to the walls of your van.
- Liner panels are molded to conform to the shape of the van walls and run from floor to ceiling.
- The kit includes full length E-track and a hinged-door partition.
- Available for long and extended long wheelbase GM full size vans.

3056G fits 2014-older Express/Savana LWB
3057G fits 2014-older Express/Savana XLWB
5384G fits 2015-on Express/Savana LWB
5384GX fits 2015-on Express/Savana XLWB

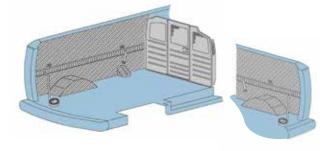


Choose from the Grip-Lock or LoadsRite ladder racks to get your ladders out of the van and on the roof for secure transporation.



Keep the cargo floor open for transporting large items. A Ladder Keeper will keep a step ladder secure on the ceiling and out of the way!





**Vehicle fit:** Poly Protecto-Van Liner fit full-size GM vans with long and extended long wheelbases. For use with 60/40 and sliding side doors.

Optional Floor Mat ordering information is on page 18.

## 4959 BASE STARTER PACKAGE

One ADseries Shelf and Steel Partition **City Express** 

ITEM	MODEL	DESCRIPTION	QTY
1	AD32FP	Adjustable 3-Shelf Unit	1
2	RKNV2-SS	Driver Side Mounting Plate Kit	1
3	P2NV2S	Steel Partition w/ Visibility	1

## 4960 BASE STARTER PACKAGE

One ADseries Shelf and Wire Partition **City Express** 

ITEM	MODEL	DESCRIPTION	QTY
1	AD32FP	Adjustable 3-Shelf Unit	1
2	RKNV2-SS	Driver Side Mounting Plate Kit	1
3	P2NV2FW	Wire Partition	1

# **4961 BASE STARTER PACKAGE**One HD Series Shelf and Steel Partition

City Express

ITEM	MODEL	DESCRIPTION	QTY
1	HD-32NV2	4-Shelf Unit	1
2	RKNV2-SS	Driver Side Mounting Plate Kit	1
3	P2NV2S	Steel Partition w/ Visibility	1

## 4962 BASE STARTER PACKAGE

One HD Series Shelf and Wire Partition **City Express** 

ITEM	MODEL	DESCRIPTION	QTY
1	HD-32NV2	4-Shelf Unit	1
2	RKNV2-SS	Driver Side Mounting Plate Kit	1

Wire Partition





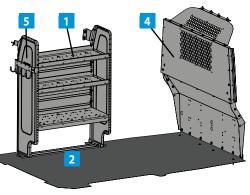


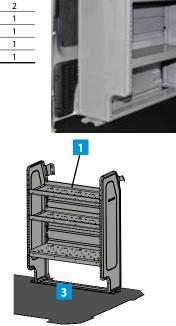


P2NV2FW

**4964 DUAL SHELF STARTER PACKAGE**Includes two 32" ADseries Shelves **City Express** 

ITEM	MODEL	DESCRIPTION	QTY
1	AD32FP	Adjustable 3-Shelf Unit	2
2	RKNV2-SS	Driver Side Mounting Plate Kit	1
3	RKNV2-CS	Passenger Side Mounting Plate Kit	1
4	P2NV2S	Steel Partition w/ Visibility	1
-5	ΤΔ1\//ΔD	4-Hook Bar w/ Adapter	1

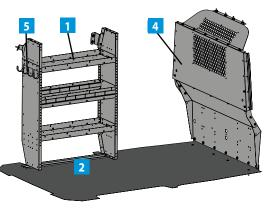


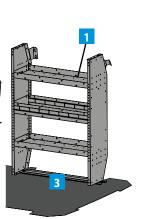




**4965 DUAL SHELF STARTER PACKAGE**Includes two 32" HD Series Shelves **City Express** 

ITEM	MODEL	DESCRIPTION	QTY
1	HD-32NV2	4-Shelf Unit	2
2	RKNV2-SS	Driver Side Mounting Plate Kit	1
3	RKNV2-CS	Passenger Side Mounting Plate Kit	1
4	P2NV2S	Steel Partition w/ Visibility	1
5	TA1	4-Hook Bar	1







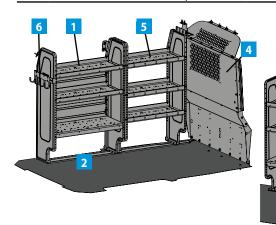
4966 TRIPLE SHELF STARTER PACKAGE

Includes two 32" & one 28" ADseries Shelves **City Express** 

ITEM	MODEL	DESCRIPTION	QTY
1	AD32FP	Adjustable 3-Shelf Unit	2
2	RK67NV2-SS	Driver Side Mounting Rail Kit	1
3	RKNV2-CS	Passenger Side Mounting Plate Kit	1
4	P2NV2S	Steel Partition w/ Visibility	1
5	AD28NV2	Adjustable 3-Shelf Unit	1
6	TA1WAD	4-Hook Bar w/ Adapter	1

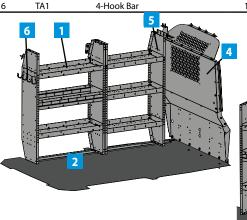








ITEM	MODEL	DESCRIPTION	QTY
1	HD-32NV2	4-Shelf Unit	2
2	RK67NV2-SS	Driver Side Mounting Rail Kit	1
3	RKNV2-CS	Passenger Side Mounting Plate Kit	1
4	P2NV2S	Steel Partition w/ Visibility	1
5	HD-28NV2	3-Shelf Unit	1
6	TA1	4-Hook Bar	1



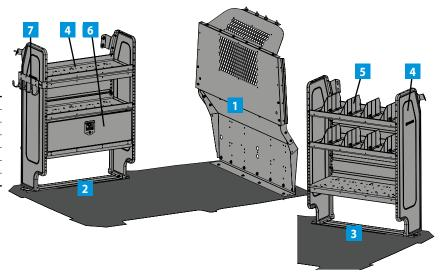




4967

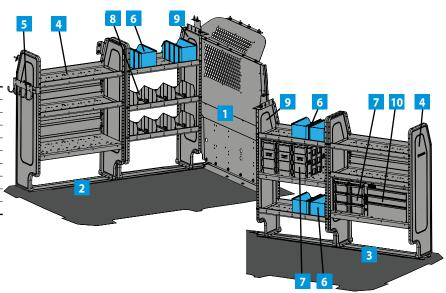
# 5098 SATELLITE INSTALLATION STARTER PACKAGE City Express

ITEM	MODEL	DESCRIPTION	QTY
1	P2NV2S	Steel Partition w/ Visibility	1
2	RKNV2-SS	Driver Side Mounting Plate Kit	1
3	RKNV2-CS	Passenger Side Mounting Plate Kit	1
4	AD32FP	Adjustable 3-Shelf Unit	2
5	DV14C8	14" Shelf Dividers	1
6	DK532	Door Kit w/ Back Panel	1
7	ΤΔ 1 \	4-Hook Bar w / Adapter	1



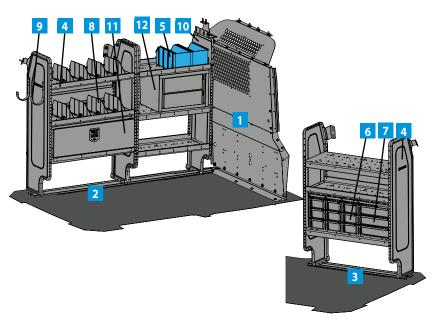
## 5100 GENERAL SERVICE STARTER PACKAGE City Express

ITEM	MODEL	DESCRIPTION	QTY
1	P2NV2S	Steel Partition w/ Visibility	1
2	RK67NV2-SS	Driver Side Mounting Rail Kit	1
3	RK67NV2-CS	Passenger Side Mounting Rail Kit	1
4	AD32FP	Adjustable 3-Shelf Unit	2
5	TA1WAD	4-Hook Bar w/ Adapter	1
6	SBIN060614	Snap In Bin	6
7	DC6	3-Drawer Unit	5
8	DV14C8	14" Shelf Dividers	1
9	AD28NV2	Adjustable 3-Shelf Unit	2
10	919	3-Drawer Unit w/ Lock	1



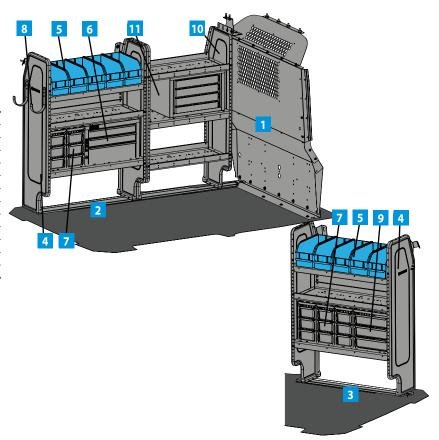
5097 Satellite Installation Starter Package City Express

ITEM	MODEL	DESCRIPTION	QTY
1	P2NV2S	Steel Partition w/ Visibility	1
2	RK67NV2-SS	Driver Side Mounting Rail Kit	1
3	RKNV2-CS	Passenger Side Mounting Plate Kit	1
4	AD32FP	Adjustable 3-Shelf Unit	2
5	SBIN060614	Snap In Bin	2
6	DC6	3-Drawer Unit	3
7	DC12	3-Drawer Unit	1
8	DV14C8	14" Shelf Dividers	1
9	UH50	Utility Hook	2
10	AD28NV2	Adjustable 3-Shelf Unit	1
11	DK532	Door Kit w/ Back Panel	1
12	19	2-Drawer Unit w/ Lock	1



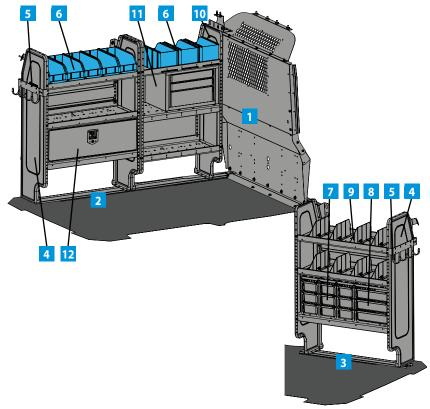
## 5096 **PLUMBING STARTER PACKAGE City Express**

ITEM	MODEL	DESCRIPTION	QTY
1	P2NV2S	Steel Partition w/ Visibility	1
2	RK67NV2-SS	Driver Side Mounting Rail Kit	1
3	RKNV2-CS	Passenger Side Mounting Plate Kit	1
4	AD32FP	Adjustable 3-Shelf Unit	2
5	SBIN060614	Snap In Bin	10
6	919	3-Drawer Unit w/ Lock	1
7	DC6	3-Drawer Unit	5
8	UH50	Utility Hook	2
9	DC12	3-Drawer Unit	1
10	AD28NV2	Adjustable 3-Shelf Unit	1
11	9	4-Drawer Unit w/ Lock	1
12	SRAILAD32	32" Bin Rail	2
13	BAGSRAIL	Fastener Bag	1



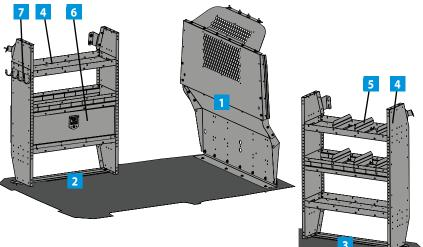
## 5099 **ELECTRICAL STARTER PACKAGE City Express**

ITEM	MODEL	DESCRIPTION	QTY
1	P2NV2S	Steel Partition w/ Visibility	1
2	RK67NV2-SS	Driver Side Mounting Rail Kit	1
3	RKNV2-CS	Passenger Side Mounting Plate Kit	1
4	AD32FP	Adjustable 3-Shelf Unit	2
5	TA1WAD	4-Hook Bar w/ Adapter	2
6	SBIN060614	Snap In Bin	8
7	DC6	3-Drawer Unit	3
8	DC12	3-Drawer Unit	1
9	DV14C8	14" Shelf Dividers	1
10	AD28NV2	Adjustable 3-Shelf Unit	1
11	919	3-Drawer Unit w/ Lock	1
12	DK532	Door Kit w/ Back Panel	1
13	SRAILAD32	32" Bin Rail	1
14	BAGSRAIL	Fastener Bag	1



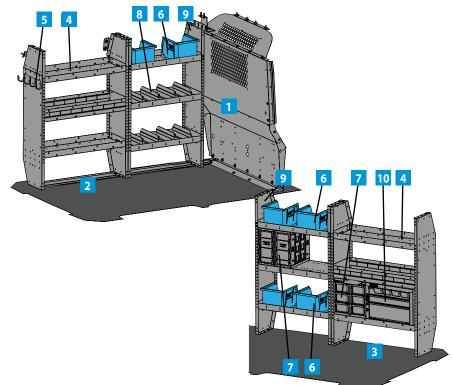
## 5082 COMMERCIAL STARTER PACKAGE City Express

ITEM	MODEL	DESCRIPTION	QTY
1	P2NV2S	Steel Partition w/ Visibility	1
2	RKNV2-SS	Driver Side Mounting Plate Kit	1
3	RKNV2-CS	Passenger Side Mounting Plate Kit	1
4	HD-32NV2	4-Shelf Unit	2
5	DV12	Shelf Divider	6
6	DK532	Door Kit w/ Back Panel	1
7	TA1	4-Hook Bar	1 ,



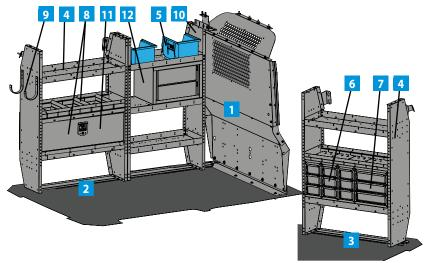
# 5084 GENERAL SERVICE STARTER PACKAGE City Express

ITEM	MODEL	DESCRIPTION	QTY
1	P2NV2S	Steel Partition w/ Visibility	1
2	RK67NV2-SS	Driver Side Mounting Rail Kit	1
3	RK67NV2-CS	Passenger Side Mounting Rail Kit	1
4	HD-32NV2	4-Shelf Unit	2
5	TA1	4-Hook Bar	1
6	28	Parts Bin	6
7	DC6	3-Drawer Unit	5
8	DV12	Shelf Divider	8
9	HD-28NV2	3-Shelf Unit	2
10	919	3-Drawer Unit w/ Lock	1



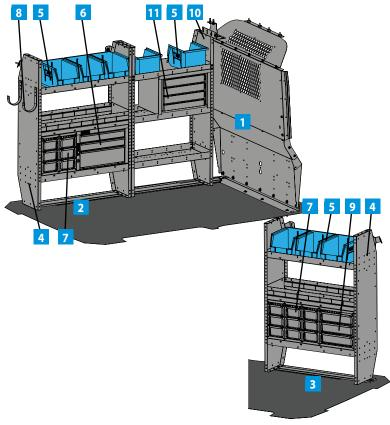
# 5081 SATELLITE INSTALLATION STARTER PACKAGE City Express

ITEM	MODEL	DESCRIPTION	QTY
1	P2NV2S	Steel Partition w/ Visibility	1
2	RK67NV2-SS	Driver Side Mounting Rail Kit	1
3	RKNV2-CS	Passenger Side Mounting Plate Kit	1
4	HD-32NV2	4-Shelf Unit	2
5	28	Parts Bin	2
6	DC6	3-Drawer Unit	3
7	DC12	3-Drawer Unit	1
8	DV12	Shelf Divider	8
9	UH50	Utility Hook	2
10	HD-28NV2	3-Shelf Unit	1
11	DK532	Door Kit w/ Back Panel	1
12	19	2-Drawer Unit w/ Lock	1



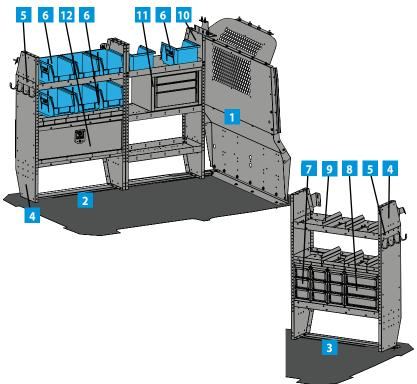
## 5080 **PLUMBING STARTER PACKAGE City Express**

ITEM	MODEL	DESCRIPTION	QTY
1	P2NV2S	Steel Partition w/ Visibility	1
2	RK67NV2-SS	Driver Side Mounting Rail Kit	1
3	RKNV2-CS	Passenger Side Mounting Plate Kit	1
4	HD-32NV2	4-Shelf Unit	2
5	28	Parts Bin	8
6	919	3-Drawer Unit w/ Lock	1
7	DC6	3-Drawer Unit	5
8	UH50	Utility Hook	2
9	DC12	3-Drawer Unit	1
10	HD-28NV2	3-Shelf Unit	1
11	9	4-Drawer Unit w/ Lock	1



## 5083 **ELECTRICAL STARTER PACKAGE City Express**

ITEM	MODEL	DESCRIPTION	QTY
1	P2NV2S	Steel Partition w/ Visibility	1
2	RK67NV2-SS	Driver Side Mounting Rail Kit	1
3	RKNV2-CS	Passenger Side Mounting Plate Kit	1
4	HD-32NV2	4-Shelf Unit	2
5	TA1	4-Hook Bar	2
6	28	Parts Bin	8
7	DC6	3-Drawer Unit	3
8	DC12	3-Drawer Unit	1
9	DV12	Shelf Divider	8
10	HD-28NV2	3-Shelf Unit	1
11	919	3-Drawer Unit w/ Lock	1
12	DK532	Door Kit	1



rtitions experience			
Accessories	7		
City Express	7	Parts Bins	18
Express/Savana	6	Cabinet Modules	13
cks		Drawer Units	14
Accessories	21	Files - Center Console Desk	16
Grip-Lock	21		
Ladder Keeper	24	Files - Literature	16
LoadsRite	20	Floor Drawers	17
	24	Floor Mats	18
Utility	23	Glass Racks	31
_		Graphics - CCA	4
-		Liner Kits	33
		Lock Pov	16
weided	10		
de Packanes - Citu	Exnress	Modules-Storage	12
ADseries	37	Portable Parts Cases	15
Base Shelving	34	Reel Holders	19
HDseries	39	Tank Racks	18
Upgrades	35		
		Van Accessories	19
		Window Screens	19
		Workbench Modules	12
	-		
	_		
Pro/Access	32		
	City Express Express/Savana  CKS  Accessories Grip-Lock Ladder Keeper LoadsRite Perimeter Utility  Elving Adjustable ADseries Welded  ADseries Base Shelving HDseries Upgrades  Ide Packages - Expres Alarm/Locksmith Auto Glass Repair Cable TV Electrical Contractor General Service PHVAC	Accessories 7 City Express 7 Express/Savana 6   CKS  Accessories 21 Grip-Lock 21 Ladder Keeper 24 LoadsRite 20 Perimeter 24 Utility 23   Elving  Adjustable 9 ADseries 8 Welded 10  ADseries 37 Base Shelving 34 HDseries 39 Upgrades 35  Alarm/Locksmith 30 Auto Glass Repair 29 Cable TV 28 Electrical Contractor 29 General Contractor 25 General Service 26 PHVAC 27	Accessories 7 City Express 7 Express/Savana 6 Cabinet Modules Drawer Units  Accessories 21 Grip-Lock 21 Ladder Keeper 24 LoadsRite 20 Perimeter 24 Utility 23 Glass Racks  Elving Graphics - CCA  Adjustable 9 ADseries 8 Welded 10 Lock Box  Modules-Storage  Modules-Storage  ADseries 37 Base Shelving 34 HDseries 39 Upgrades 35  Inde Packages - Express/Savana  Alarm/Locksmith 30 Auto Glass Repair 29 Cable TV 28 Electrical Contractor 29 General Contractor 25 General Service 26 PHVAC 27

ACT	MODEL	PAGE	DESCRIPTION	MODEL	PAGE	DESCRIPTION	MODEL	PAGE	DESCRIPTION
March   Marc	ACT3	17	3-Place Aerosol Can Holder	DK550	9	Door Kit	PPCL	13	Large Portable Parts Case
MAI	ACT4	17	4-Place Aerosol Can Holder	DS06212V	12	6-Drawer Unit	P2NV2FW	6	Wire Partition
Modern	AD28NV2	7	Adjustable 3-Shelf Unit	DS36012H	12	9-Drawer Unit	P2NV2S	6	Steel Partition w/ Visibility
MAINTENNESS   The Property   The Content of the Property   The P	AD32FP	7	Adjustable 3-Shelf Unit	DS46012	12	12-Drawer Unit	RKA1	7	Rail Kit Adapter
APO   1972   1	AD44FP	7	Adjustable 3-Shelf Unit	DST21	17	Door Storage Tray	RKA3	7	Rail Kit Adapter
MEDIA   1	AD50FP	7	Adjustable 3-Shelf Unit	DT21	17	Door Tray	RKA4		Rail Kit Adapter
March   Marc	-						RKABRK1	7	•
AGSCF12         29         Suction Cup Holder         PUIACI         7         Shelf Divider         MEANTER         Inch Panel           AGSTS44         29         Autus Glass Yrin Weld Struage         PUIACI         15         Floor Diawer Dividier         8RAWTR         7         Mounting Flash Rick           AP2         30         3-Sheff Unit         DV9         15         Floor Diawer Dividier         RRA919         7         Mounting Ball Ric           AP2         30         3-Sheff Unit         DV44U1         9         10-Sheff Divider         RRA919         7         Mounting Ball Ric           AP4         30         3-Sheff Unit         DV44U1         9         10-Sheff Divider         RRVACS         7         Plassenger Side Mounting Ball Ric           AS12         22         Burger Mounted Step         DV44U1         9         10-Sheff Divider         RRVACS         7         Plassenger Side Mounting Ball Ric           AS12         22         Burger Mounted Step         DV44U1         9         Lower Sheff Divider Ric         RRVACS         7         Plassenger Side Mounting Ball Ric           AS12         22         Burger Step Adjustable         Sheff Divider         No. Sheff Divider Ric         RRVACYS         7         Plassenger Side Mounting Ba									
ACCESSION   20	-						RKABRK2	7	•
March   19							DIVALITE		
APT   30   3 - 5   5   5   5   5   5   5   5   5   5							RKAWIR	7	
AP2	-						DKA010	7	· '
AP3   30   3 - 3 - 3 - 3 - 3 - 3 - 3 - 3 - 3 - 3									
APS   30   3-Sheft Unit									
APS   30   3   Sheft Unit	-					· · · · · · · · · · · · · · · · · · ·			
March   Marc	-						KKINVZ-C3	,	=
BR46							DKNIV3 CC	7	
BR36212	-		<u>'</u>				KKINVZ-33	,	-
BR76012   16	-						PK67NIV/2_CS	7	
BRK71012   16	DN30212	10	•			· ·	NNO/INV2-C3	,	-
Shelving	RP76012	16					DK67NI\/2_SS	7	
BRKHEPS   7	BR/0012	10	,						
BS6VP   22	RDK1/IEDS	7							
	-								
Door Rit   A	DOOVE	22							
CRESTICATION   CRES	CR2	14					SIMILICITSV	7	
CREST   14	-						S1M2C1FSV	4	
Size   Partition Panel Kit w/ Size	-						31W2C113V	7	
Month   14   7-Slot Literature Rack   CCT   22   Center Crossbar for Van   Environmenter Pack   KDRH2   17   2-Bar Wire Reel Holder   Shape Partition Panel Kit W   Steel Partition Panel Kit W   Wisbility & Door Kit   Wisbility							S1M2HC1FSV	4	
CC17							3111121161131	·	
Perimeter Rack   KMB18   25   Key Machine Base   CCD12   14   Center Console   KMB36   10,28   Key Machine Base   SIMZHC2FSV   4   Steel Partition Panel Kit w   Visibility   CCDLTH   14   Center Console Laptop   LKB   14   Lock Box   SZMZC2FSV   4   Steel Partition Panel Kit w   Visibility   Noor Kit   Visibility   Noor Kit   CCDLTH   14   Center Console Laptop   LKB   14   Lock Box   SZMZC2FSV   4   Steel Partition Panel Kit w   Visibility   Noor Kit	-						S1M2C2FSV	4	· · · · · · · · · · · · · · · · · · ·
CCDIF12									
CCDIHF12	CCD12	14					S1M2HC2FSV	4	
CCDLTH         14         Center Console Laptop Holder         LKB1         1.4         Lock Box         S2M2C2FSV         4         Steel Partition Panel Kit w/ Visibility           CHPP C41         13         3-Case Holder w/ Cases         LS3VP         22         Ladder Stop Kit for VP1         52M2HC2FSV         4         Steel Partition Panel Kit w/ Visibility           CHPPC55M         13         4-Case Holder w/ Cases         LS3VP         22         Ladder Stop Kit for VP1         5A-10         15         Single Compartment Floor           CH1514DBL         13         S-Case Holder w/ Cases         MB121         30         Driver Side Rear Mounting         5A-10         15         Single Compartment Floor           CH1514DBL         13         2-Case Holder w/ Cases         MB122         30         Driver Side Rear Mounting         5A-20         15         Single Compartment Floor           CH144GD         11         Adjustable 3-Shelf Cabinet w/ Lock         MB123         30         Passenger Side Mounting         5A-40         15         Triple Compartment Floor           CH144GR         17         Cable Reel Holder         MD506         27, 28         Shelf and Drawer Module         SAJ-10         15         Single Compartment Floor           CR12         17         Salve Rear Mounting </td <td></td> <td>14</td> <td></td> <td></td> <td>22</td> <td></td> <td></td> <td></td> <td>Visibility &amp; Door Kit</td>		14			22				Visibility & Door Kit
Extension   S2M2HC2FSV   4   Steel Partition Panel Kit w/ CAPPCPG4S   13   4-Case Holder w/ Cases   L53VP   22   Ladder Stop Kit for VP1   SA-10   15   Single Compartment Floor Drawer   SA-20   15   Single Compartment Floor Drawer   SA-40   15   Single Compartment Floor Drawer   SA-40   SA-40   STeel Partition Panel Kit w/ Cappartment Floor Drawer   SA-40   SA-40   STeel Partition Panel Kit w/ Cappartment Floor Drawer   SA-20   Single Compartment Floor Drawer   SA-40   STeel Partition Panel Kit w/ Cappartment Floor Drawer   SA-40   Steel Partition Panel Kit w/ Cappartment Floor Drawer   SA-40   Steel Partition Panel Kit w/ Visibility & Drawer   SA-40   Steel Partition Panel Kit w/ Visibility & SA-40   Steel Partition Panel Kit w/ Visi	CCDLTH	14			14		S2M2C2FSV	4	
CHPPC45			• •	LKX	22	Ceiling Ladder Holder			Visibility
CHPPCSSM	CH-EP	13	3-Case Holder w/ Cases			=	S2M2HC2FSV	4	Steel Partition Panel Kit w/
CH-1514DBL   13   Single Case Holder w/ Case   MB122   30   Driver Side Rear Mounting Bracket   Drawer	CHPPC4S	13	4-Case Holder w/ Cases	LS3VP	22	Ladder Stop Kit for VP1			Visibility & Door Kit
CH-1514DBL   13   2-Case Holder w/ Cases   CL 1446D   11   Adjustable 3-Shelf Cabinet w/ Lock   MB123   30   Passenger Side Mounting Bracket   SA-40   15   Triple Compartment Floor Drawer   SA-40   15   Triple Compartment Floor Drawer   SA-40   15   Single Compartment Floor Drawer   SA-40	CHPPC5SM	13	5-Case Holder w/ Cases	MB121	30	Driver Side Front Mounting	SA-10	15	Single Compartment Floor
CL1446D   11	CH1514SGL	13	Single Case Holder w/ Case			Bracket			Drawer
Lock   MB123   30   Passenger Side Mounting   Bracket   Drawer	CH-1514DBL	13	2-Case Holder w/ Cases	MB122	30	Driver Side Rear Mounting	SA-20	15	Single Compartment Floor
CL1446R	CL1446D	11	Adjustable 3-Shelf Cabinet w/			Bracket			Drawer
Lock   MD506   27, 28   Shelf and Drawer Module   SAJ-10   15   Single Compartment Floor   Drawer			Lock	MB123	30	Passenger Side Mounting	SA-40	15	Triple Compartment Floor
CRH2         17         Cable Reel Holder         MD507         25, 26, 27 Shelf and Drawer Module         Drawer           DC6         12         3-Drawer Unit         MD508         10         Workbench Module         SAJ-20         15         Single Compartment Floor Drawer           DC12         12         3-Drawer Unit         MD509         10         Workbench Module         SAJ-30         15         Double Compartment Floor Drawer           DDLR61GM2         18         Passenger Side Drop Down Ladder Rack         MD608         28         Workbench Module         SAJ-30         15         Double Compartment Floor Drawer           DDLR64GM2         18         Dual-Sided Drop Down Ladder Rack         PARGM         5         Composite Partition w/ Visibility         SAJ-40         15         Triple Compartment Floor Drawer           DDLR64GM2         18         Drawer         PARGM-NW         5         Composite Partition w/ Visibility         SAJ-40         15         Triple Compartment Floor Drawer           DDLR64GM2         18         Adjustable Step Ladder Kit         PAS-1         6         Partition Climate Control Kit         SBIN060614         16         Snap In Bin           DDLR5LK2         18         Adjustable Step Ladder Kit         PAS-3GMS         6         Partition Climate Contr	CL1446R	11	Adjustable 3-Shelf Cabinet w/			Bracket			Drawer
DC6         12         3-Drawer Unit         MD508         10         Workbench Module         SAJ-20         15         Single Compartment Floor Drawer           DC12         12         3-Drawer Unit         MD509         10         Workbench Module         SAJ-30         15         Double Compartment Floor Drawer           DDLR61GM2         18         Passenger Side Drop Down Ladder Rack         MD608         28         Workbench Module         SAJ-30         15         Double Compartment Floor Drawer           DDLR64GM2         18         Dual-Sided Drop Down Ladder Rack         PARGM         5         Composite Partition W/ Visibility         SAJ-40         15         Triple Compartment Floor Drawer           DDLR64GM2         18         Drop Down, Grip Lock Combo Ladder Rack         PARGM-NW         5         Composite Partition         SBIN060614         16         Snap In Bin           DLR5LK2         18         Adjustable Step Ladder Kit Door Kit         PA5-1         6         Partition Climate Control Kit SBINDIV         16         Snap In Bin Divider           DK3008         7         Door Kit         PA5-3GMS         6         Partition Climate Control Kit SMIT STATE Control Kit SMIT STATE Control Kit SMIT STATE Control Kit SMIT STATE CONTROL KIT STATE CONTRO			Lock	MD506	27, 28	Shelf and Drawer Module	SAJ-10	15	Single Compartment Floor
DC12 12 3-Drawer Unit MD509 10 Workbench Module SAJ-30 15 Double Compartment Floor DLR61GM2 18 Passenger Side Drop Down Ladder Rack MD608 28 Workbench Module SAJ-40 15 Triple Compartment Floor Drawer PARGM 5 Composite Partition w/ Visibility Drawer PARGM-NW 5 Composite Partition w/ SAJ-40 15 Triple Compartment Floor Drawer DDLR64GM2 18 Drop Down, Grip Lock Combo Ladder Rack PAS-1 6 Partition Climate Control Kit DK3008 7 Door Kit PAS-3GMS 6 Partition Climate Control Kit DK4208 7 Door Kit W Open Back DK4210 7 Door Kit PAS 6GMS 6 Fire Extinguisher DK4810 7 Door Kit PAS 6 Fire Extinguisher DK4810 7 Door Kit PAS 6 Fire Extinguisher DK4810 7, Door Kit PAS 6 Fire Ladder PAS 6 Steel Partition Door Kit Steel Partition Door Kit PAS 6 Steel Partition Door Kit Steel Partit	CRH2	17	Cable Reel Holder	MD507	25, 26, 2	27 Shelf and Drawer Module			Drawer
DDLR61GM2         18         Passenger Side Drop Down Ladder Rack         MD534         10         Cabinet and Drawer Module MD608         SAJ-30         15         Double Compartment Floor Drawer           DDLR63GM2         18         Dual-Sided Drop Down Ladder Rack         PARGM         5         Composite Partition w/ Visibility         SAJ-40         15         Triple Compartment Floor Drawer           DDLR64GM2         18         Drop Down, Grip Lock Combo Ladder Rack         PARGM-NW         5         Composite Partition         SBIN060614         16         Snap In Bin           DDLR5LK2         18         Adjustable Step Ladder Kit         PA5-1         6         Partition Climate Control Kit         SBINDIV         16         Snap In Bin           DK3008         7         Door Kit         PA5-3GMS         6         Partition Climate Control Kit         SF11218DC         9         Shelf for DC Drawer Units           DK4208         7         Door Kit         PA5-6GMS         6         Partition Climate Control Kit         SF11224DC         9         Shelf for DC Drawer Units           DK4208         7         Door Kit w/ Open Back         PA8         6         Fire Extinguisher         FF11224DC         9         Shelf for DC Drawer Units           DK4810         7         Door Kit	DC6	12	3-Drawer Unit	MD508	10	Workbench Module	SAJ-20	15	Single Compartment Floor
Ladder Rack MD608 28 Workbench Module SAJ-40 15 Triple Compartment Floor Visibility SAJ-40 15 Triple Compartment Floor Drawer  DDLR64GM2 18 Drop Down, Grip Lock Combo Ladder Rack PA5-1 6 Partition Climate Control Kit SBIN120614 16 Snap In Bin  DDLRSLK2 18 Adjustable Step Ladder Kit PA5-2 6 Partition Climate Control Kit SBINDIV 16 Snap In Bin Divider  DK3008 7 Door Kit PA5-3GMS 6 Partition Climate Control Kit SF11218DC 9 Shelf for DC Drawer Units DK4208 7 Door Kit PA5-6GMS 6 Partition Climate Control Kit DK4208 7 Door Kit PA5-6GMS 6 Partition Climate Control Kit DK4208 7 Door Kit PA5-6GMS 6 Partition Climate Control Kit DK4210 7 Door Kit PA5 6 Reflector Kit W/Bracket SF1124DC 9 Shelf for DC Drawer Units DK4210 7 Door Kit PA9 6 Fire Extinguisher 12"d x 24"w  DK4808 7 Door Kit PA9 6 Fire Extinguisher SF11236DC 9 Shelf for DC Drawer Units DK4810 7 Door Kit PA9 6 File Holder Steel Partition Door Kit SH12 22 Grab Handle	DC12	12	3-Drawer Unit	MD509	10	Workbench Module			Drawer
DDLR63GM2 18 Dual-Sided Drop Down Ladder Rack	DDLR61GM2	18	Passenger Side Drop Down	MD534	10	Cabinet and Drawer Module	SAJ-30	15	Double Compartment Floor
DDLR64GM2			Ladder Rack	MD608	28	Workbench Module	-		Drawer
DDLR64GM2         18         Drop Down, Grip Lock Combo Ladder Rack         PARGM-NW         5         Composite Partition         SBIN060614         16         Snap In Bin           DDLRSLK2         18         Adjustable Step Ladder Kit         PA5-1         6         Partition Climate Control Kit         SBIN120614         16         Snap In Bin           DK3008         7         Door Kit         PA5-3GMS         6         Partition Climate Control Kit         SF11218DC         9         Shelf for DC Drawer Units           DK3010         7         Door Kit         PA5-6GMS         6         Partition Climate Control Kit         SF11218DC         9         Shelf for DC Drawer Units           DK4208         7         Door Kit w/ Open Back         PA7         6         Reflector Kit w/ Bracket         SF11224DC         9         Shelf for DC Drawer Units           DK4210         7         Door Kit w/ Open Back         PA8         6         Fire Extinguisher         SF11224DC         9         Shelf for DC Drawer Units           DK4808         7         Door Kit         PA9         6         First Aid Tray         SF11236DC         9         Shelf for DC Drawer Units           DK4810         7         Door Kit         PA10         6         File Holder         SH12	DDLR63GM2	18	Dual-Sided Drop Down	PARGM	5	Composite Partition w/	SAJ-40	15	Triple Compartment Floor
Combo Ladder Rack         PA5-1         6         Partition Climate Control Kit         SBIN120614         16         Snap In Bin           DDLRSLK2         18         Adjustable Step Ladder Kit         PA5-2         6         Partition Climate Control Kit         SBINDIV         16         Snap In Bin Divider           DK3008         7         Door Kit         PA5-3GMS         6         Partition Climate Control Kit         SF11218DC         9         Shelf for DC Drawer Units           DK3010         7         Door Kit         PA5-6GMS         6         Partition Climate Control Kit         SF11218DC         9         Shelf for DC Drawer Units           DK4208         7         Door Kit w/ Open Back         PA7         6         Reflector Kit w/ Bracket         SF11224DC         9         Shelf for DC Drawer Units           DK4210         7         Door Kit w/ Open Back         PA8         6         Fire Extinguisher         SF11236DC         9         Shelf for DC Drawer Units           DK4808         7         Door Kit         PA9         6         First Aid Tray         SF11236DC         9         Shelf for DC Drawer Units           DK4810         7         Door Kit         PA10         6         File Holder         SF11236DC         9         Shelf for DC D			Ladder Rack			Visibility			Drawer
DDLRSLK2         18         Adjustable Step Ladder Kit         PA5-2         6         Partition Climate Control Kit         SBINDIV         16         Snap In Bin Divider           DK3008         7         Door Kit         PA5-3GMS         6         Partition Climate Control Kit         SF11218DC         9         Shelf for DC Drawer Units           DK3010         7         Door Kit         PA5-6GMS         6         Partition Climate Control Kit         SF11218DC         9         Shelf for DC Drawer Units           DK4208         7         Door Kit w/ Open Back         PA7         6         Reflector Kit w/ Bracket         SF11224DC         9         Shelf for DC Drawer Units           DK4210         7         Door Kit w/ Open Back         PA8         6         Fire Extinguisher         SF11224DC         9         Shelf for DC Drawer Units           DK4808         7         Door Kit         PA9         6         First Aid Tray         SF11236DC         9         Shelf for DC Drawer Units           DK4810         7         Door Kit         PA10         6         File Holder         SF11236DC         9         Shelf for DC Drawer Units           DK532         7,9         Door Kit w/ Back Panel         PDK1         6         Steel Partition Door Kit         SH12<	DDLR64GM2	18	Drop Down, Grip Lock	PARGM-NW	5	Composite Partition	SBIN060614	16	Snap In Bin
DK3008         7         Door Kit         PA5-3GMS         6         Partition Climate Control Kit         SF11218DC         9         Shelf for DC Drawer Units           DK3010         7         Door Kit         PA5-6GMS         6         Partition Climate Control Kit         12"d x 18"w           DK4208         7         Door Kit w/ Open Back         PA7         6         Reflector Kit w/ Bracket         SF11224DC         9         Shelf for DC Drawer Units           DK4210         7         Door Kit w/ Open Back         PA8         6         Fire Extinguisher         12"d x 24"w           DK4808         7         Door Kit         PA9         6         First Aid Tray         SF11236DC         9         Shelf for DC Drawer Units           DK4810         7         Door Kit         PA9         6         File Holder         5F11236DC         9         Shelf for DC Drawer Units           DK532         7,9         Door Kit w/ Back Panel         PDK1         6         Steel Partition Door Kit         SH12         22         Grab Handle			Combo Ladder Rack	PA5-1	6	Partition Climate Control Kit	SBIN120614	16	Snap In Bin
DK3010         7         Door Kit         PA5-6GMS         6         Partition Climate Control Kit         12"d x 18"w           DK4208         7         Door Kit w/ Open Back         PA7         6         Reflector Kit w/ Bracket         SF11224DC         9         Shelf for DC Drawer Units           DK4210         7         Door Kit w/ Open Back         PA8         6         Fire Extinguisher         12"d x 24"w           DK4808         7         Door Kit         PA9         6         First Aid Tray         SF11236DC         9         Shelf for DC Drawer Units           DK4810         7         Door Kit         PA10         6         File Holder         12"d x 24"w           DK532         7,9         Door Kit w/ Back Panel         PDK1         6         Steel Partition Door Kit         SH12         22         Grab Handle	DDLRSLK2	18	Adjustable Step Ladder Kit	PA5-2	6	Partition Climate Control Kit	SBINDIV	16	Snap In Bin Divider
DK4208         7         Door Kit w/ Open Back         PA7         6         Reflector Kit w/ Bracket         SF11224DC         9         Shelf for DC Drawer Units           DK4210         7         Door Kit w/ Open Back         PA8         6         Fire Extinguisher         12"d x 24"w           DK4808         7         Door Kit         PA9         6         First Aid Tray         SF11236DC         9         Shelf for DC Drawer Units           DK4810         7         Door Kit         PA10         6         File Holder         12"d x 24"w           DK532         7,9         Door Kit w/ Back Panel         PDK1         6         Steel Partition Door Kit         SH12         22         Grab Handle	DK3008	7	Door Kit	PA5-3GMS	6	Partition Climate Control Kit	SF11218DC	9	Shelf for DC Drawer Units
DK4210         7         Door Kit w/ Open Back         PA8         6         Fire Extinguisher         12"d x 24"w           DK4808         7         Door Kit         PA9         6         First Aid Tray         SF11236DC         9         Shelf for DC Drawer Units           DK4810         7         Door Kit         PA10         6         File Holder         12"d x 24"w           DK532         7,9         Door Kit w/ Back Panel         PDK1         6         Steel Partition Door Kit         SH12         22         Grab Handle	DK3010	7	Door Kit	PA5-6GMS	6	Partition Climate Control Kit			12"d x 18"w
DK4808         7         Door Kit         PA9         6         First Aid Tray         SF11236DC         9         Shelf for DC Drawer Units           DK4810         7         Door Kit         PA10         6         File Holder         12"d x 24"w           DK532         7,9         Door Kit w/ Back Panel         PDK1         6         Steel Partition Door Kit         SH12         22         Grab Handle	-		Door Kit w/ Open Back	PA7		Reflector Kit w/ Bracket	SF11224DC	9	
DK4810         7         Door Kit         PA10         6         File Holder         12"d x 24"w           DK532         7,9         Door Kit w/ Back Panel         PDK1         6         Steel Partition Door Kit         SH12         22         Grab Handle	-		Door Kit w/ Open Back		6	Fire Extinguisher			
DK532 7,9 Door Kit w/ Back Panel PDK1 6 Steel Partition Door Kit SH12 22 Grab Handle	DK4808		Door Kit	PA9	6	First Aid Tray	SF11236DC	9	Shelf for DC Drawer Units
DK544 9 Door Kit PPCS 13 Small Portable Parts Case SRAILAD26 16 26" Bin Rail									
	DK544	9	Door Kit	PPCS	13	Small Portable Parts Case	SRAILAD26	16	26" Bin Rail

MODEL	PAGE	DESCRIPTION	MODEL	PAGE	DESCRIPTION			
SRAILAD32	16	32" Bin Rail	8	12	3-Drawer Unit	2256G	23	General Service Starter
SRAILAD44	16	44" Bin Rail	9	10	4-Drawer Unit w/ Lock			Package
SRAILAD50	16	50" Bin Rail	12	11	Adjustable Single Shelf	2257G	23	General Service Starter
SSK-BS	21	Side Stop Kit for 2BRS-B			Cabinet w/Lock			Package
SSK-BA	21	Side Stop Kit	12A	11	Cabinet End Panel	2258G	26	Cable Starter Package
SSK-WA	21	Side Stop Kit for 2BAR-W	14	10	Step Stool	2261G	27	Plumbing, Heating, & A/C
SSK-WS	21	Side Stop Kit for 2BRS-W	17A	14	6-Shelf Catalog File			Starter Package
STP12G	17	Touch-Up Paint	18	10	Welded 3-Shelf Unit w/	2262G	27	Electrical Starter Package
STP12W STP12B	17	Touch-Up Paint	10	10	Dividers	2940G 2941G	30	Commercial Starter Package
TA1	17 6,17	Touch-Up Paint  4-Hook Bar	19 25	10	2-Drawer Unit w/ Lock Drawer Divider Assembly	2941G 2942G	30	Electrical Starter Package
TA1WAD	33	4-Hook Bar w/ Adapter	26	12	Drawer Divider Assembly  Drawer Divider Assembly	3056G	31	HVAC Starter Package Poly Liner Interior
TA2	17	Hard Hat Holder	27	12	Drawer Divider Assembly	3057G	31	Protecto-Van Liner
TA18	11	Compressed Gas Tank	28	9	Parts Bin	3230G	26	Satellite Installation Starter
	• •	Cabinet	33	8	KD Shelf Rack	32300	20	Package
TA19	11	Compressed Gas Tank	33W	8	Welded 4-Shelf Unit	35325-G	7	32" Shelf ADseries
		Cabinet	33WB	8	Welded 4-Shelf Unit w/ Bins	35327-G	7	44" Shelf ADseries
TA20	11	Compressed Gas Tank	40	10	Wheelwell Bin w/ Lock	35328-G	7	50" Shelf ADseries
		Cabinet	43	10	3-Shelf Literature Rack	4135G	24	44 Series Pkg
TDC12	14	Tech Desk	54	10	Workbench Top	4136G	24	44 Series Pkg
TH30	6	Tank Holder	60-21	17	Passenger Side Hinged Door	4138G	24	44 Series Pkg
TH50	6	Tank Holder			Security Screen	4145G	29	Auto Glass Starter Package
TK10	15	Floor Drawer Traction Kit	60-22	17	Passenger Side Hinged Door	4317G	23	General Service Starter
TK20	15	Floor Drawer Traction Kit			Security Screen			Package
TK30	15	Floor Drawer Traction Kit	60-23	17	Driver Side Rear Door	4317GX	23	General Service Starter
TK40	15	Floor Drawer Traction Kit			Security Screen			Package
UH10	17	Utility Hook	60-24	17	Passenger Side Rear Door	4318G	25	Plumbing & HVAC Starter
UH25	17	Utility Hook			Security Screen			Package
UH50	17	Utility Hook	60-25	17	Passenger Side Sliding Door	4318GX	25	Plumbing & HVAC Starter
VMA36	17	Vise Mount Assm.			Security Screen			Package
FR42	30	Floor Rail 42"	60-26	17	Passenger Side Sliding Door	4319G	27	Electrical & Gas Starter
VP1	22	Perimeter Ladder Rack	60.120	17	Security Screen	4210CV	27	Package
VPE1 WKC1FSVGM	22 4	Side Stop Kit for 2BRS-W	60-120	17	Driver Side Rear Door	4319GX	27	Electrical & Gas Starter
WKC1FSVGM3	4	Steel Partition Mounting Kit Steel Partition Mounting Kit	60-121	17	Security Screen Passenger Side Rear Door	4432	9, 24	Package Welded 3-Shelf Unit
WKC2FSVGM	4, 23	Steel Partition Mounting Kit	00-121	17	Security Screen	4442	9, 24	Welded 3-Shelf Unit
WICZI SVGIVI	4, 23	w/ Visibility	60-NV2	17	Rear Doors Security Screen	4450	9, 24	Welded 3-Shelf Unit
WKC2FSVGM3	4	Steel Partition Mounting Kit	00 1442	17	Kit	45047	29	Burco Glass Rack
	•	w/ Visibility	61-1	20	Single Grip Lock Ladder Rack	4959	32	Base Starter Package
WKX1FSVGM	4, 29	Steel Partition Mounting Kit	61-GLGM2	19	Passenger Side Grip Lock	4960	32	Base Starter Package
	·	w/ Visibility			Ladder Rack	4961	32	Base Starter Package
WKX1FSVGM3	4	Wing Kit 3"	61-NV2	20	Single Grip Lock Ladder Rack	4962	32	Base Starter Package
WRH5	30	5-Bar Spool Holder	63-GLGM2	19	Dual-Sided Grip Lock Ladder	4964	33	Dual Shelf Starter Package
WTR130250	16	Welded Tank Rack			Rack	4965	33	Dual Shelf Starter Package
WTR230150	16	Welded Tank Rack	63-NV2	19	Double Grip Lock Ladder	4966	34	Triple Shelf Starter Package
WTR330	16	Welded Tank Rack			Rack	4967	34	Triple Shelf Starter Package
WTR350	16	Welded Tank Rack	63-1	20	Double Side Ladder Rack	5080	38	Plumbing Starter Package
WTR430	16	Welded Tank Rack	64-1	20	Dual-Sided Grip Lock w/	5081	37	Satellite Installation Starter
WTRTRAY	16	Welded Tank Rack Shelf Kit			Extension & Step Ladder Kit			Package
X1FSV	29	Steel Partition w/ Visibility	68-3	20	Step Ladder Support Kit	5082	37	Commercial Starter Package
1	11	Adjustable Single Shelf	69-4	20	Ladder Rack Extension Kit	5083	38	Electrical Starter Package
		Cabinet w/Lock	70-1	20	Conduit Kit w/ Round End	5084	37	General Service Starter
<u>1A</u>	11	Cabinet Shelf			Caps	Package		
1BAR-B	21	Center Cross Bow Kit	70-2	20	Conduit Kit w/ Round End	5096	36	Plumbing Starter Package
1BAR-W	21	Center Cross Bow Kit			Caps	5097	35	Satellite Installation Starter
1BRS-B	21	Center Cross Bow Kit	76	20	Grip Lock Outer Rail Cover Kit			Package
1BRS-W	21	Center Cross Bow Kit	80-1	20,22	Conduit Carrier	5098	35	Satellite Installation Starter
2	12	4-Drawer Unit	80-2	20,22	Conduit Kit		24	Package
2BAR-B	21	2-Bar Utility Rack	88-2	16	Workmat	5099	36	Electrical Starter Package
2BAR-W	21	2-Bar Utility Rack	88-9	16	Workmat Kit	5100	35	General Service Starter
2BNV2 2BRS-R	21	2-Bar Utility Rack	919 2251G	12	3-Drawer Unit w/ Lock	53946	21	Package Interior Poly Liner
2BRS-B 2BRS-W	21	Utility Rack/Black	223 IG	25	Plumbing, Heating, & A/C	5384G 5384GY	31	Interior Poly Liner
3 2BRS-W	8	2-Bar Utility Rack KD Shelf Rack	 2252G	27	Starter Package Electrical Starter Package	5384GX	31	Interior Poly Liner
4A	0 17	Parts Tray	2252G 2253G	38	Alarm Pkg			
<i>m</i> v	17	rans may	22330	30	/ duffit kg			

17

Parts Tray

2255G

38

Locksmith Starter Package

4B

## **ADRIAN STEEL COMPANY**









### **QUALITY**

- Our products are durable and reliable. Warranty claims are less than 1% of sales.
- Our warranty covers our products for three years or 36,000 miles.

#### INNOVATIVE PRODUCTS WITH FEATURES THAT MATTER

- Drawers that stay closed while in transit.
- ADseries truly adjustable shelving platform.
- LoadsRite and Grip-Lock ladder racks that load and unload the safe and right way.
- Interior ladder storage.
- Plug and Play accessories.
- · Anti-slam drawer latches, and much more!

#### COMMITMENT

At Adrian Steel, we are committed to you beyond the upfit!

- A dedicated Customer Care Team at corporate headquarters.
- A network of highly qualified distributors to support you locally.
- Our commitment to provide the best cargo management solutions in North America.

#### **EXPERIENCE**

- Over One Million vans upfitted, and counting! It's a fact that an organized vehicle increases work flow efficiencies and reduces inventory damages.
- Recognized as a National Truck Equipment Association MVP.



#### **SERVICE**

- Adrian Steel Products can be purchased throughout North America at authorized Adrian Steel distributors.
- Adrian Steel Customer Service Representatives are available M-F, 8am 5pm EST at 1-800-677-2726.
- E-mail us at info@adriansteel.com with questions, comments and feedback.
- Visit AdrianSteel.com for the most up-to-date product information, distributor locator, product catalogs, videos and more.

#### **PROUDLY DISTRIBUTED BY:**



906 James Street Adrian, Michigan 49221-3996 517-265-6194 Fax: 517-265-5834 Toll Free **800-677-2726** adriansteel.com info@adriansteel.com